SUMMARY REPORT
96 WEST CARDINAL LANE (FORMERLY 1209 WEST CARDINAL LANE)
LAUREL BAY MILITARY HOUSING AREA
MARINE CORPS AIR STATION BEAUFORT
BEAUFORT, SC

Revision: 0 Prepared for:

Department of the Navy Naval Facilities Engineering Command, Mid-Atlantic 9324 Virginia Avenue Norfolk, Virginia 23511-3095

and



Naval Facilities Engineering Command Atlantic 9324 Virginia Avenue Norfolk, Virginia 23511-3095

JUNE 2021

SUMMARY REPORT

96 WEST CARDINAL LANE (FORMERLY 1209 WEST CARDINAL LANE)

LAUREL BAY MILITARY HOUSING AREA

MARINE CORPS AIR STATION BEAUFORT

BEAUFORT, SC

Revision: 0 Prepared for:

Department of the Navy Naval Facilities Engineering Command, Mid- Atlantic 9324 Virginia Avenue Norfolk, Virginia 23511-3095

and



Naval Facilities Engineering Command Atlantic

9324 Virginia Avenue Norfolk, Virginia 23511-3095

Prepared by:



CDM - AECOM Multimedia Joint Venture 10560 Arrowhead Drive, Suite 500 Fairfax, Virginia 22030

Contract Number: N62470-14-D-9016

CTO WE52

JUNE 2021



Table of Contents

1.0 1.1		TION
1.2		VAL AND ASSESSMENT PROCESS
2.0	SAMPLING	ACTIVITIES AND RESULTS3
2.1 2.2		VAL AND SOIL SAMPLING
3.0	PROPERTY	STATUS4
4.0	REFERENC	ES4
Tabla	1	Table
Table	I	Laboratory Analytical Results - Soil
		Appendices
Appen Appen Appen	dix B	Multi-Media Selection Process for LBMH UST Assesment Report Regulatory Correspondence



List of Acronyms

bgs below ground surface

BTEX benzene, toluene, ethylbenzene, and xylenes

CTO Contract Task Order

COPC constituents of potential concern

IDIQ Indefinite Delivery, Indefinite Quantity

IGWA Initial Groundwater Assessment

JV Joint Venture

LBMH Laurel Bay Military Housing MCAS Marine Corps Air Station

NAVFAC Mid-Lant Naval Facilities Engineering Command Mid-Atlantic

NFA No Further Action

PAH polynuclear aromatic hydrocarbon

QAPP Quality Assurance Program Plan

RBSL risk-based screening level

SCDHEC South Carolina Department of Health and Environmental Control

Site LBMH area at MCAS Beaufort, South Carolina

UST underground storage tank

VISL vapor intrusion screening level



1.0 INTRODUCTION

The CDM - AECOM Multimedia Joint Venture (JV) was contracted by the Naval Facilities Engineering Command, Mid-Atlantic (NAVFAC Mid-Lant) to provide reporting services for the heating oil underground storage tanks (USTs) located in Laurel Bay Military Housing (LBMH) area at the Marine Corps Air Station (MCAS) Beaufort, South Carolina (Site). This work has been awarded under Contract Task Order (CTO) WE52 of the Indefinite Delivery, Indefinite Quantity (IDIQ) Multimedia Environmental Compliance Contract (Contract No. N62470-14-D-9016).

As of January 2014, the LBMH addresses were re-numbered to comply with the E-911 emergency response addressing system; however, in order to remain consistent with historical sampling and reporting for LBMH area, the residences will continue to be referenced with their original address numbers in sample nomenclature and reporting documents.

This report summarizes the results the environmental investigation activities associated with the storage of home heating oil and the potential release of petroleum constituents at the referenced property. Based on the results of the investigation, a No Further Action (NFA) determination has been made by the South Carolina Department of Health and Environmental Control (SCDHEC) for 96 West Cardinal Lane (Formerly 1209 West Cardinal Lane). This NFA determination indicates that there are no unacceptable risks to human health or the environment for the petroleum constituents associated with the home heating oil USTs. The following information is included in this report:

- Background information;
- Sampling activities and results; and
- A determination of the property status.

1.1 Background Information

The LBMH area is located approximately 3.5 miles west of MCAS Beaufort. The area is approximately 970 acres in size and serves as an enlisted and officer family housing area. The area is configured with single family and duplex residential structures, and includes recreation, open space, and community facilities. The community includes approximately 1,300 housing units, including legacy Capehart style homes and newer duplex style homes. The housing area



is bordered on the west by salt marshes and the Broad River, and to the north, east and south by uplands. Forested areas lie along the northern and northeastern borders.

Capehart style homes within the LBMH area were formerly heated using heating oil stored in USTs at each residence. There were 1,100 Capehart style housing units in the LBMH area. The newer duplex homes within the LBMH area never utilized heating oil tanks. Heating oil has not been used at Laurel Bay since the mid-1980s. As was the accepted practice at the time, USTs were drained, filled with dirt, capped, and left in place when they were removed from service. Residential USTs are not regulated in the State of South Carolina (i.e., there are no federal or state laws governing installation, management, or removal).

In 2007, MCAS Beaufort began a voluntary program to remove the unregulated, residential USTs and conduct sampling activities to determine if, and to what extent, petroleum constituents may have impacted the surrounding environment. MCAS Beaufort coordinated with SCDHEC to develop removal procedures that were consistent with procedural requirements for regulated USTs. All tank removal activities and follow-on actions are conducted in coordination with SCDHEC. To date, all known USTs have been removed from all residential properties within the LBMH area.

1.2 UST Removal and Assessment Process

During the UST removal process, a soil sample was collected from beneath the UST excavations (approximately 4 to 6 feet [ft] below ground surface [bgs]) and analyzed for a predetermined list of constituents of potential concern (COPCs) associated with the petroleum compounds found in home heating oil. These COPCs, derived from the *Quality Assurance Program Plan (QAPP) for the Underground Storage Tank Management Division, Revision 3.1* (SCDHEC, 2016) and the *Underground Storage Tank Assessment Instructions for Permanent Closure and Change-In-Service,* (SCDHEC, 2018), are as follows:

- benzene, toluene, ethylbenzene, and xylenes (BTEX),
- naphthalene, and
- five select polynuclear aromatic hydrocarbon (PAHs): benzo(a)anthracene, benzo(b)fluoranthene, benzo(k)fluoranthene, chrysene and dibenz(a,h)anthracene.

Soil sample results were submitted by MCAS Beaufort to SCDHEC utilizing SCDHEC's UST Assessment Report form. In accordance with SCDHEC's *QAPP for the UST Management Division*



(SCDHEC, 2016), the soil screening levels consists of SCDHEC risk-based screening levels (RBSLs). It should be noted that the RBSLs for select PAHs were revised in Revision 2.0 of the QAPP (SCDHEC, 2013) and were revised again in Revision 3.0 (SCDHEC, 2015). The screening levels used for evaluation at each site were those levels that were in effect at the time of reporting and review by SCDHEC.

The results of the soil sampling at each former UST location were used to determine if a potential for groundwater contamination exists (i.e., soil results greater than RBSLs) and subsequently to select properties for follow-up initial groundwater assessment (IGWA) sampling. The results of the IGWA sampling (if necessary) are used to determine the presence or absence of the aforementioned COPCs in groundwater and identify whether former UST locations will require additional delineation of COPCs in groundwater. In order to delineate the extent of impact to groundwater, permanent wells are installed and a sampling program is established for those former UST locations where IGWA sampling has indicated the presence of COPCs in excess of the SCDHEC RBSLs for groundwater. Groundwater analytical results are also compared to the site specific groundwater vapor intrusion screening levels (VISLs) to evaluate the potential for vapor intrusion and the necessity for an investigation associated with this media. A multi-media investigation selection process tree, applicable to the LBMH UST investigations, is presented as Appendix A.

2.0 SAMPLING ACTIVITIES AND RESULTS

The following section presents the sampling activities and associated results for 96 West Cardinal Lane (Formerly 1209 West Cardinal Lane). Details regarding the soil investigation at this site are provided in the *SCDHEC UST Assessment Report – 1209 West Cardinal Lane* (MCAS Beaufort, 2013). The UST Assessment Report is provided in Appendix B.

2.1 UST Removal and Soil Sampling

On May 1, 2013, a single 280 gallon heating oil UST was removed from the front yard under the porch area at 96 West Cardinal Lane (Formerly 1209 West Cardinal Lane). The former UST location is indicated on Figures 2 and 3 of the UST Assessment Report (Appendix B). The UST was removed and properly disposed of (i.e., shipped offsite for recycling or transported to a landfill). There was no visual evidence (i.e., staining or sheen) of petroleum impact at the time of the UST removal. According to the UST Assessment Report (Appendix B), the depth to the



base of the UST was 6'0" bgs and a single soil sample was collected from that depth. The sample was collected from the fill port side of the former UST to represent a worst case scenario.

Following UST removal, a soil sample was collected from the base of the excavation and shipped to an offsite laboratory for analysis of the petroleum COPCs. Sampling was performed in accordance with applicable South Carolina regulation R.61-92, Part 280 (SCDHEC, 2017) and assessment guidelines.

2.2 Soil Analytical Results

A summary of the laboratory analytical results and SCDHEC RBSLs is presented in Table 1. A copy of the laboratory analytical data report is included in the UST Assessment Report presented in Appendix B. The laboratory analytical data report includes the soil results for the additional PAHs that were analyzed, but do not have associated RBSLs.

The soil sample results were submitted by MCAS Beaufort to SCDHEC utilizing SCDHEC's UST Assessment Report form (Appendix B). The results of the soil sampling at the former UST location were used by MCAS Beaufort, in consultation with SCDHEC, to determine a path forward (i.e., additional sampling or NFA) for the property. The soil results collected from 96 West Cardinal Lane (Formerly 1209 West Cardinal Lane) were less than the SCDHEC RBSLs, which indicated the subsurface was not impacted by COPCs associated with the former UST at concentrations that presented a potential risk to human health and the environment.

3.0 PROPERTY STATUS

Based on the analytical results for soil, SCDHEC made the determination that NFA was required for 96 West Cardinal Lane (Formerly 1209 West Cardinal Lane). This NFA determination was obtained in a letter dated July 1, 2015. SCDHEC's NFA letter is provided in Appendix C.

4.0 REFERENCES

Marine Corps Air Station Beaufort, 2013. South Carolina Department of Health and Environmental Control (SCDHEC) Underground Storage Tank Assessment Report – 1209 West Cardinal Lane, Laurel Bay Military Housing Area, October 2013.

South Carolina Department of Health and Environmental Control Bureau of Land and Waste Management, 2013. *Quality Assurance Program Plan for the Underground Storage Tank Management* Division, *Revision 2.0*, April 2013.



- South Carolina Department of Health and Environmental Control Bureau of Land and Waste Management, 2015. *Quality Assurance Program Plan for the Underground Storage Tank Management* Division, *Revision 3.0*, May 2015.
- South Carolina Department of Health and Environmental Control Bureau of Land and Waste Management, 2016. *Quality Assurance Program Plan for the Underground Storage Tank Management* Division, *Revision 3.1*, February 2016.
- South Carolina Department of Health and Environmental Control Bureau of Land and Waste Management, 2017. *R.61-92, Part 280, Underground Storage Tank Control Regulations*, March 2017.
- South Carolina Department of Health and Environmental Control Bureau of Land and Waste Management, 2018. *Underground Storage Tank Assessment Instructions for Permanent Closure and Change-In-Service*, March 2018.

Table



Table 1

Laboratory Analytical Results - Soil 96 West Cardinal Lane (Formerly 1209 West Cardinal Lane)

Laurel Bay Military Housing Area Marine Corps Air Station Beaufort Beaufort, South Carolina

Constituent	SCDHEC RBSLs (1)	Results Sample Collected 05/01/1				
Volatile Organic Compounds Analyzed by EPA Method 8260B (mg/kg)						
Benzene	0.003	ND				
Ethylbenzene	1.15	ND				
Naphthalene	0.036	ND				
Toluene	0.627	ND				
Xylenes, Total	13.01	ND				
Semivolatile Organic Compounds An	alyzed by EPA Method 8270D (mg/kg)					
Benzo(a)anthracene	0.66	ND				
Benzo(b)fluoranthene	0.66	ND				
Benzo(k)fluoranthene	0.66	ND				
Chrysene	0.66	ND				
Dibenz(a,h)anthracene	0.66	ND				

Notes:

Bold font indicates the analyte was detected.

Bold font and shading indicates the concentration exceeds the SCDHEC RBSL.

EPA - United States Environmental Protection Agency

mg/kg - milligram per kilogram

ND - not detected at the reporting limit (or method detection limit if shown on the laboratory report). The laboratory report is provided in Appendix B.

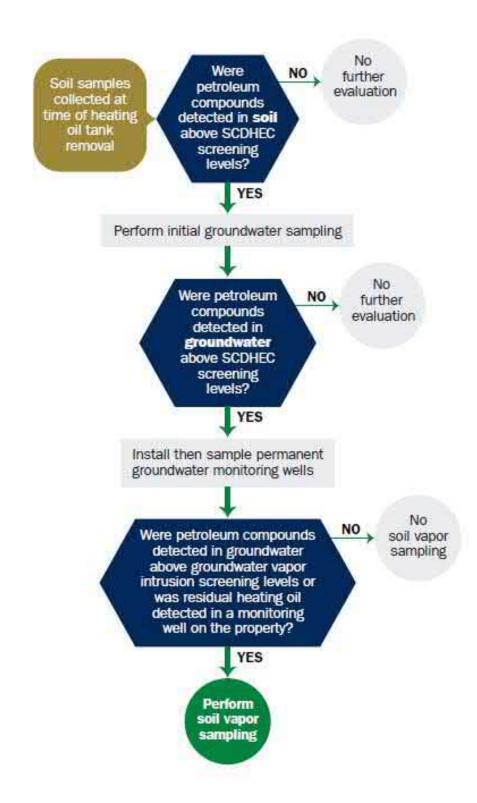
RBSL - Risk-Based Screening Level

SCDHEC - South Carolina Department Of Health and Environmental Control

⁽¹⁾ South Carolina Risk-Based Screening Levels from the Quality Assurance Program Plan for the Underground Storage Tank Management Division, Revision 3.0 and 3.1 (SCDHEC, May 2015 and SCDHEC, February 2016) and the Underground Storage Tank Assessment Guidelines (SCDHEC, February 2006).

Appendix A Multi-Media Selection Process for LBMH






Appendix A - Multi-Media Selection Process for LBMH

Appendix B UST Assessment Report



South Carolina Department of Health and Environmental Control (SCDHEC)

Underground Storage Tank (UST) Assessment Report



RECEIVED

OCT 2 3 20143

ST DMEC - Bureau of Land & Waste Management Submit Completed Form To: UST Program SCDHEC 2600 Bull Street Columbia, South Carolina 29201 Telephone (803) 896-7957

I. OWNERSHIP OF UST (S)

	manding Officer Attn: NI Individual, Public Agency, Other)	REAO (Craig Ehde)
P.O. Box 55001 Mailing Address		
Beaufort,	South Carolina	29904-5001
City	State	Zip Code
843	228-7317	Craig Ehde
Area Code	Telephone Number	Contact Person

II. SITE IDENTIFICATION AND LOCATION

Permit I.D. # Laurel Bay Military	Housing Area. Ma	arine Corps	Air Station.	Beaufort, S	C
Facility Name or Company Site		TING COLPE	Titl Donoton,	Deddieze, 2	_
1209 Cardinal Lane, Street Address or State Road (a		tary Housing	g Area		_
Beaufort,	Beaufort				
City	County				

Attachment 2

III. INSURANCE INFORMATION

	III. INSUR	CANCE INFORMATION
	Insura	nce Statement
qualify to receive state monies	to pay for appropriate fund, written confirma	at Permit ID Number may be site rehabilitation activities. Before participation is ation of the existence or non-existence of an environmental completed.
Is there now, or has the UST release? YES	re ever been an insura NO (check o	rance policy or other financial mechanism that covers this one)
If you answered	YES to the above qu	nestion, please complete the following information:
N T	My policy provider is: The policy deductible The policy limit is:	is:
If you have this type of	insurance, please inc	clude a copy of the policy with this report.
1 DO / DO NOT wis		T FOR SUPERB FUNDING e SUPERB Program. (Circle one.)
V.	CERTIFICATION	N (To be signed by the UST owner)
I certify that I have personal	lly examined and an	n familiar with the information submitted in this and all quiry of those individuals responsible for obtaining this ation is true, accurate, and complete.
Name (Type or print.)		
Signature		
To be completed by No	tary Public:	
Sworn before me this	day of	, 20
(Name)		
Notary Public for the state of	e commissioned outsi	ide South Carolina

VI. UST INFORMATION	1209 Cardinal
Product(ex. Gas, Kerosene)	Heating oil
Capacity(ex. 1k, 2k)	280 gal
Age	Late 1950s
Construction Material(ex. Steel, FRP)	Steel
Month/Year of Last Use	Mid 80s
Depth (ft.) To Base of Tank	6'
Spill Prevention Equipment Y/N	No
Overfill Prevention Equipment Y/N	No
Method of Closure Removed/Filled	Removed
Date Tanks Removed/Filled	5/1/2013
Visible Corrosion or Pitting Y/N	Yes
Visible Holes Y/N	Yes
Method of disposal for any USTs removed from UST 1209Cardinal was removed	
at a Subtitle "D" landfill. S	ee Attachment "A".
Method of disposal for any liquid petroleum, sludisposal manifests) UST 1209Cardinal was previous	ldges, or wastewaters removed from the USTs of the UST

VII. PIPING INFORMATION

	Steel
Construction Material(ex. Steel, FRP)	& Copper
	N/A
Distance from UST to Dispenser	IV/A
Number of Dispensers	N/A
Type of System Pressure or Suction	Suction
Was Piping Removed from the Ground? Y/N	No
Visible Corrosion or Pitting Y/N	Yes
Visible Holes Y/N	No
Age	Late 1950s
If any corrosion, pitting, or holes were observed,	describe the location and extent for each piping
Corrosion and pitting were four	nd on the surface of the steel ve
	lines were sound.
pipe. Copper supply and return	i i i i i i i i i i i i i i i i i i i
pipe. Copper supply and return	
pipe. Copper supply and return	
pipe. Copper supply and return	
VIII. BRIEF SITE DESCR	RIPTION AND HISTORY
VIII. BRIEF SITE DESCE The USTs at the residences are	RIPTION AND HISTORY constructed of single wall steel
VIII. BRIEF SITE DESCE The USTs at the residences are and formerly contained fuel oil	RIPTION AND HISTORY constructed of single wall steel for heating. These USTs were
VIII. BRIEF SITE DESCE	RIPTION AND HISTORY constructed of single wall steel for heating. These USTs were
VIII. BRIEF SITE DESCE The USTs at the residences are and formerly contained fuel oil	RIPTION AND HISTORY constructed of single wall steel for heating. These USTs were
VIII. BRIEF SITE DESCE The USTs at the residences are and formerly contained fuel oil	RIPTION AND HISTORY constructed of single wall steel for heating. These USTs were
VIII. BRIEF SITE DESCE The USTs at the residences are and formerly contained fuel oil	RIPTION AND HISTORY constructed of single wall steel for heating. These USTs were
VIII. BRIEF SITE DESCE The USTs at the residences are and formerly contained fuel oil	RIPTION AND HISTORY constructed of single wall steed for heating. These USTs were

IX. SITE CONDITIONS

	Yes	No	Unk
A. Were any petroleum-stained or contaminated soils found in the UST excavation, soil borings, trenches, or monitoring wells? If yes, indicate depth and location on the site map.	r	х	
 B. Were any petroleum odors detected in the excavation, soil borings, trenches, or monitoring wells? If yes, indicate location on site map and describe the odor (strong, mild, etc.) 		х	
C. Was water present in the UST excavation, soil borings, or trenches? If yes, how far below land surface (indicate location and depth)?		Х	
D. Did contaminated soils remain stockpiled on site after closure? If yes, indicate the stockpile location on the site map. Name of DHEC representative authorizing soil removal:		х	
E. Was a petroleum sheen or free product detected on any excavation or boring waters? If yes, indicate location and thickness.		х	

X. SAMPLE INFORMATION

A. SCDHEC Lab Certification Number 84009

B.

Sample #	Location	Sample Type (Soil/Water)	Soil Type (Sand/Clay)	Depth*	Date/Time of Collection	Collected by	OVA#
1209 Cardinal	Excav at fill end	Soil	Sandy	6'	5/1/13 1330 hrs	P. Shaw	
8						1	
9							
10							
11							
12							
13							
14							
15							
16							
17							
18							
19							
20							

^{* =} Depth Below the Surrounding Land Surface

XI. SAMPLING METHODOLOGY

Provide a detailed description of the methods used to collect <u>and</u> store the samples. Also include the preservative used for each sample. Please use the space provided below.

Sampling was performed in accordance with SC DHEC R.61-92 Part 280
and SC DHEC Assessment Guidelines. Sample containers were prepared by the
testing laboratory. The grab method was utilized to fill the sample
containers leaving as little head space as possible and immediately
capped. Soil samples were extracted from area below tank. The
samples were marked, logged, and immediately placed in a sample cooler
packed with ice to maintain an approximate temperature of 4 degrees
Centigrade. Tools were thoroughly cleaned and decontaminated with
the seven step decon process after each use. The samples remained in
custody of SBG-EEG, Inc. until they were transferred to Test America
Incorporated for analysis as documented in the Chain of Custody Record.

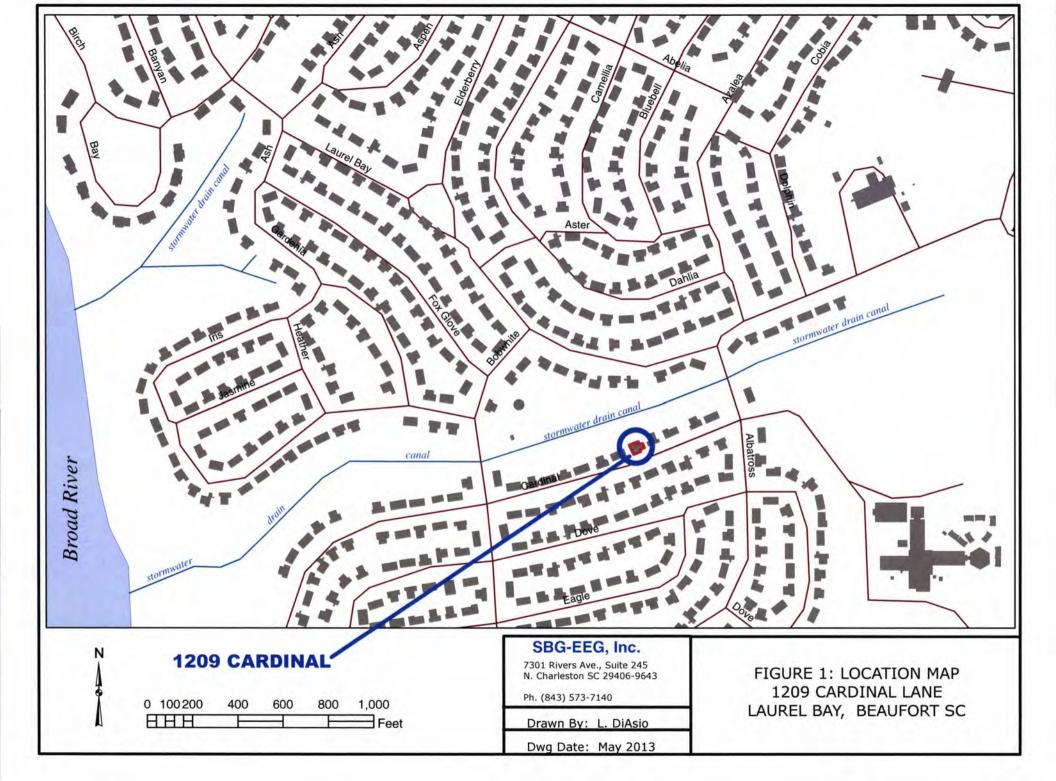
XII. RECEPTORS

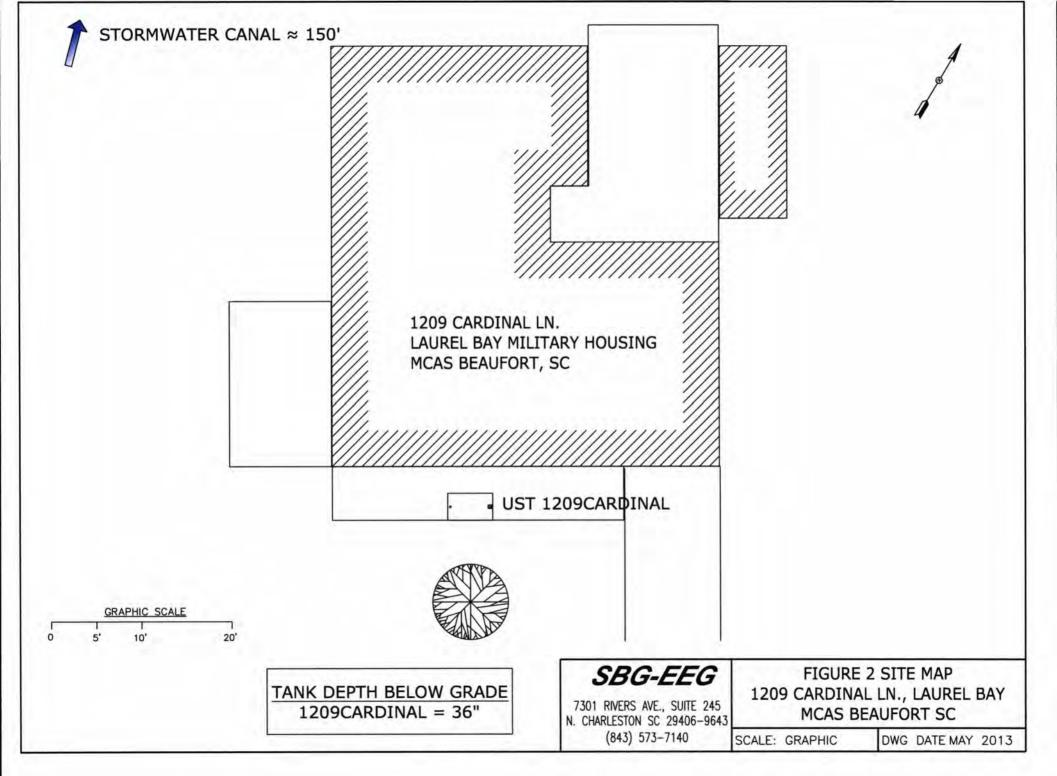
Yes No A. Are there any lakes, ponds, streams, or wetlands located within *X 1000 feet of the UST system? *Stormwater drainage canal If yes, indicate type of receptor, distance, and direction on site map. B. Are there any public, private, or irrigation water supply wells within X 1000 feet of the UST system? If yes, indicate type of well, distance, and direction on site map. C. Are there any underground structures (e.g., basements) X Located within 100 feet of the UST system? If yes, indicate type of structure, distance, and direction on site map. D. Are there any underground utilities (e.g., telephone, electricity, gas, *X water, sewer, storm drain) located within 100 feet of the UST system that could potentially come in contact with the contamination? *Sewer, water, electricity cable & fiber optic & geothermal If yes, indicate the type of utility, distance, and direction on the site map. Has contaminated soil been identified at a depth less than 3 feet X below land surface in an area that is not capped by asphalt or concrete? If yes, indicate the area of contaminated soil on the site map.

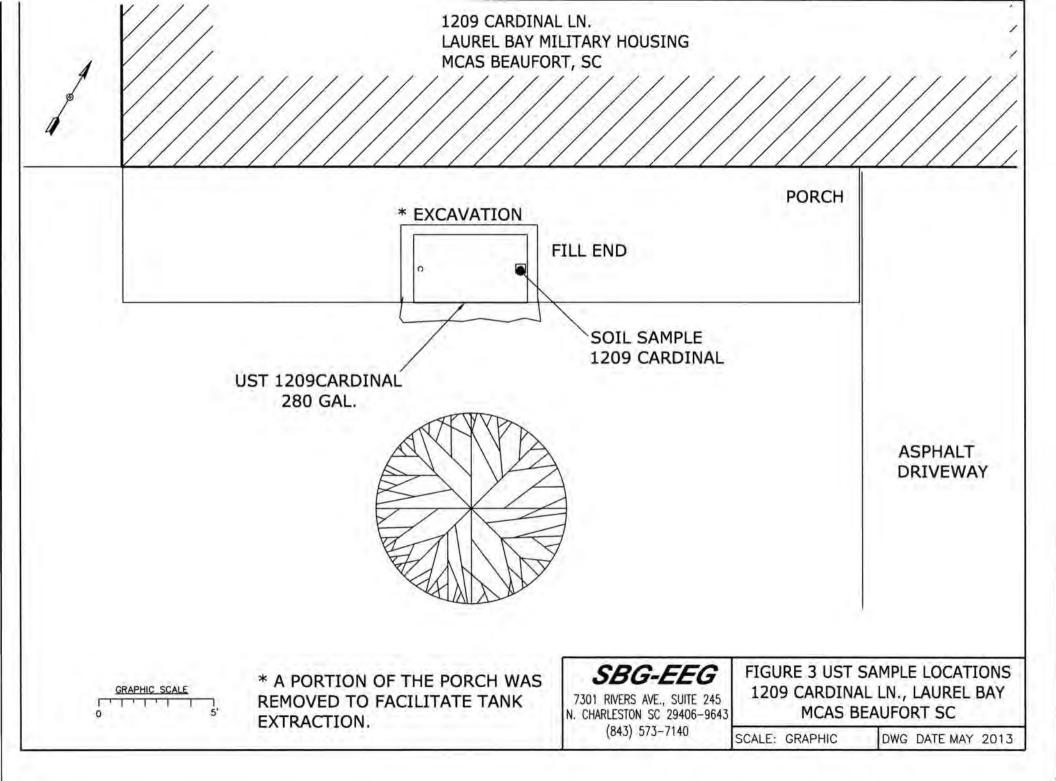
XIII. SITE MAP

You must supply a <u>scaled</u> site map. It should include all buildings, road names, utilities, tank and dispenser island locations, labeled sample locations, extent of excavation, and any other pertinent information.

(Attach Site Map Here)









Picture 1: Location of UST 1209Cardinal.



Picture 2: UST 1209Cardinal excavation.

XIV. SUMMARY OF ANALYSIS RESULTS

Enter the soil analytical data for each soil boring for all COC in the table below and on the following page.

CoC UST	1209Cardinal				
Benzene	ND				
Toluene	ND				
Ethylbenzene	ND				
Xylenes	ND				
Naphthalene	ND				
Benzo (a) anthracene	ND			= 41	
Benzo (b) fluoranthene	ND				
Benzo (k) fluoranthene	ND				
Chrysene	ND				
Dibenz (a, h) anthracene	ND				
TPH (EPA 3550)			3		
CoC					
Benzene					
Toluene					1 1 7
Ethylbenzene					
Xylenes					
Naphthalene					
Benzo (a) anthracene					
Benzo (b) fluoranthene					
Benzo (k) fluoranthene					
Chrysene					
Dibenz (a, h) anthracene		= 1611			
TPH (EPA 3550)		- 11911			

SUMMARY OF ANALYSIS RESULTS (cont'd)

Enter the ground water analytical data for each sample for all CoC in the table below. If free product is present, indicate the measured thickness to the nearest 0.01 feet.

CoC	RBSL (µg/l)	W-1	W-2	W -3	W -4
Free Product Thickness	None				
Benzene	5				
Toluene	1,000				
Ethylbenzene	700				
Xylenes	10,000				
Total BTEX	N/A				
МТВЕ	40				
Naphthalene	25				
Benzo (a) anthracene	10				
Benzo (b) flouranthene	10				
Benzo (k) flouranthene	10				
Chrysene	10				
Dibenz (a, h) anthracene	10				
EDB	.05				
1,2-DCA	5				
Lead	Site specific				

XV. ANALYTICAL RESULTS

You must submit the laboratory report and chain-of-custody form for the samples. These samples must be analyzed by a South Carolina certified laboratory.

(Attach Certified Analytical Results and Chain-of-Custody Here) (Please see Form #4)

TestAmerica

THE LEADER IN ENVIRONMENTAL TESTING

ANALYTICAL REPORT

TestAmerica Job ID: 490-26223-1

Client Project/Site: EEG Laurel Bay Site

Roxanne Connor, Senior Project Manager (615)301-5761

roxanne.connor@testamericainc.com

Designee for

Ken Hayes, Project Manager I ken.hayes@testamericainc.com

The test results in this report meet all 2003 NELAC and 2009 TNI requirements for accredited

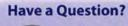
This report has been electronically signed and authorized by the signatory. Electronic signature is intended to be the legally binding equivalent of a traditionally handwritten signature.

parameters, exceptions are noted in this report. This report may not be reproduced except in full, and with written approval from the laboratory. For questions please contact the Project Manager

Results relate only to the items tested and the sample(s) as received by the laboratory.

at the e-mail address or telephone number listed on this page.







Visit us at: www.testamericainc.com Client: Environmental Enterprise Group Project/Site: EEG Laurel Bay Site

TestAmerica Job ID: 490-26223-1

Table of Contents

	 			_		_	_	_	_	_	_	-	_	-	_						
Cover Page																			•		1
Table of Contents	 		 																		2
Sample Summary	 		 																		3
Case Narrative																					4
Definitions																					5
Client Sample Results .	 																				6
QC Sample Results	 																				 13
QC Association																					
Chronicle	 				٠.																21
Method Summary	 																				23
Certification Summary .	 																				 24
Chain of Custody																					
Receipt Checklists	 																				 28















Sample Summary

Client: Environmental Enterprise Group Project/Site: EEG Laurel Bay Site

TestAmerica Job ID: 490-26223-1

Lab Sample ID	Client Sample ID	Matrix	Collected	Received
490-26223-1	684 Camellia	Solid	04/30/13 14:15	05/08/13 08:00
490-26223-2	1209 Cardinal	Solid	05/01/13 13:30	05/08/13 08:00
490-26223-3	360 Aspen	Solid	05/02/13 11:45	05/08/13 08:00
490-26223-4	404 Elderberry	Solid	04/29/13 12:30	05/08/13 08:00
490-26223-5	655 Camellia	Solid	04/30/13 15:00	05/08/13 08:00
490-26223-6	1328 Albatross	Solid	05/01/13 15:15	05/08/13 08:00
490-26223-7	364 Aspen	Solid	05/02/13 14:30	05/08/13 08:00



6

7

8

9

10

12

13

Case Narrative

Client: Environmental Enterprise Group Project/Site: EEG Laurel Bay Site

TestAmerica Job ID: 490-26223-1

Job ID: 490-26223-1

Laboratory: TestAmerica Nashville

Narrative

Job Narrative 490-26223-1

Comments

No additional comments.

Receipt

The samples were received on 5/8/2013 8:00 AM; the samples arrived in good condition, properly preserved and, where required, on ice. The temperature of the cooler at receipt was 1.0° C.

GC/MS VOA

Method(s) 8260B: Insufficient sample volume was available to perform a matrix spike/matrix spike duplicate (MS/MSD) associated with batch 78755. See LCS/LCSD

No other analytical or quality issues were noted.

GC/MS Semi VOA

Method(s) 8270D: Surrogate recovery for the following sample(s) was outside control limits: 1328 Albatross (490-26223-6). Evidence of matrix interference is present; therefore, re-extraction and/or re-analysis was not performed.

No other analytical or quality issues were noted.

Organic Prep

No analytical or quality issues were noted.

VOA Prep

No analytical or quality issues were noted.

TestAmerica Nashville 5/22/2013

Definitions/Glossary

Client: Environmental Enterprise Group Project/Site: EEG Laurel Bay Site

TestAmerica Job ID: 490-26223-1

2

Qualifiers

GC/MS VOA

Qualifier	Qualifier Description
Qualifier	Qualifier Description

Practical Quantitation Limit

Toxicity Equivalent Factor (Dioxin)

Toxicity Equivalent Quotient (Dioxin)

Reporting Limit or Requested Limit (Radiochemistry)

Relative Percent Difference, a measure of the relative difference between two points

Quality Control

Relative error ratio

J Result is less than the RL but greater than or equal to the MDL and the concentration is an approximate value.

GC/MS Semi VOA

ualifier	Qualifier Description
	Result is less than the RL but greater than or equal to the MDL and the concentration is an approximate value.
	Surrogate is outside control limits
	Surrogate is outside control limits

Glossary

PQL

QC

RER

RL RPD

TEF

TEQ

Abbreviation	These commonly used abbreviations may or may not be present in this report.	
D .	Listed under the "D" column to designate that the result is reported on a dry weight basis	
%R	Percent Recovery	
CNF	Contains no Free Liquid	
DER	Duplicate error ratio (normalized absolute difference)	
DL, RA, RE, IN	Indicates a Dilution, Re-analysis, Re-extraction, or additional Initial metals/anion analysis of the sample	
DLC	Decision level concentration	
MDA	Minimum detectable activity	
EDL	Estimated Detection Limit	
MDC	Minimum detectable concentration	
MDL	Method Detection Limit	
ML	Minimum Level (Dioxin)	
ND	Not detected at the reporting limit (or MDL or EDL if shown)	

Client Sample Results

Client: Environmental Enterprise Group Project/Site: EEG Laurel Bay Site

TestAmerica Job ID: 490-26223-1

Lab Sample ID: 490-26223-1

Matrix: Solid Percent Solids: 90.1

Client Sample ID: 684 Camellia

Date Collected: 04/30/13 14:15 Date Received: 05/08/13 08:00

General Chemistry

Analyte

Percent Solids

Analyte	Result	GC/MS) Qualifier	RL	MDL	Unit	D	Prepared	Analyzed	Dil Fac
Benzene	ND		0.00263	0.000880	mg/Kg	10	05/10/13 11:28	05/13/13 17:02	1
Ethylbenzene	ND		0.00263	0.000880	mg/Kg	33	05/10/13 11:28	05/13/13 17:02	1
Naphthalene	ND		0.00657	0.00223	mg/Kg	83	05/10/13 11:28	05/13/13 17:02	1
Toluene	ND		0.00263	0.000972	mg/Kg	83	05/10/13 11:28	05/13/13 17:02	1
Xylenes, Total	ND		0.00657	0.000880	mg/Kg	П	05/10/13 11:28	05/13/13 17:02	1
Surrogate	%Recovery	Qualifier	Limits				Prepared	Analyzed	Dil Fac
1,2-Dichloroethane-d4 (Surr)	102		70 - 130				05/10/13 11:28	05/13/13 17:02	1
4-Bromofluorobenzene (Surr)	101		70 - 130				05/10/13 11:28	05/13/13 17:02	1
Dibromofluoromethane (Surr)	97		70 - 130				05/10/13 11:28	05/13/13 17:02	1.
Toluene-d8 (Surr)	112		70 - 130				05/10/13 11:28	05/13/13 17:02	1
Method: 8270D - Semivolatile	Organic Compou	nds (GC/MS	S)						
Analyte	Result	Qualifier	RL	MDL	Unit	D	Prepared	Analyzed	Dil Fac
Acenaphthene	ND		0.0737	0.0110	mg/Kg	12	05/10/13 06:33	05/10/13 22:49	-1
Acenaphthylene	ND		0.0737	0.00990	mg/Kg	372	05/10/13 06:33	05/10/13 22:49	1
Anthracene	ND		0.0737	0.00990	mg/Kg	375	05/10/13 06:33	05/10/13 22:49	1
Benzo[a]anthracene	ND		0.0737	0.0165	mg/Kg	325	05/10/13 06:33	05/10/13 22:49	1
Benzo[a]pyrene	ND		0.0737	0.0132	mg/Kg	-	05/10/13 06:33	05/10/13 22:49	-1
Benzo[b]fluoranthene	ND		0.0737	0.0132	mg/Kg	93	05/10/13 06:33	05/10/13 22:49	1
Benzo[g,h,i]perylene	ND		0.0737	0.00990	mg/Kg	83	05/10/13 06:33	05/10/13 22:49	1
Benzo[k]fluoranthene	ND		0.0737	0.0154	mg/Kg	27	05/10/13 06:33	05/10/13 22:49	1
1-Methylnaphthalene	ND		0.0737	0.0154	mg/Kg	1	05/10/13 06:33	05/10/13 22:49	1
Pyrene	ND		0.0737	0.0132	mg/Kg	111	05/10/13 06:33	05/10/13 22:49	1
Phenanthrene	ND		0.0737	0.00990	mg/Kg	131	05/10/13 06:33	05/10/13 22:49	1
Chrysene	ND		0.0737	0.00990	mg/Kg	D	05/10/13 06:33	05/10/13 22:49	1
Dibenz(a,h)anthracene	ND		0.0737	0.00770	mg/Kg	- 12	05/10/13 06:33	05/10/13 22:49	1
Fluoranthene	ND		0.0737	0.00990	mg/Kg	-	05/10/13 06:33	05/10/13 22:49	1
Fluorene	ND		0.0737	0.0132	mg/Kg	- 52	05/10/13 06:33	05/10/13 22:49	1
Indeno[1,2,3-cd]pyrene	ND		0.0737	0.0110	mg/Kg	83	05/10/13 06:33	05/10/13 22:49	1
Naphthalene	ND		0.0737	0.00990	mg/Kg	12	05/10/13 06:33	05/10/13 22:49	1
2-Methylnaphthalene	ND		0.0737	0.0176	mg/Kg	D	05/10/13 06:33	05/10/13 22:49	1
Surrogate	%Recovery	Qualifier	Limits				Prepared	Analyzed	Dil Fac
2-Fluorobiphenyl (Surr)	48		29 - 120				05/10/13 06:33	05/10/13 22:49	1
Terphenyl-d14 (Surr)	69		13 - 120				05/10/13 06:33	05/10/13 22:49	1
Nitrobenzene-d5 (Surr)	48		27 - 120				05/10/13 06:33	05/10/13 22:49	1

Analyzed

05/10/13 10:36

Dil Fac

Prepared

RL

0.10

RL Unit

0.10 %

Result Qualifier

90

Client: Environmental Enterprise Group Project/Site: EEG Laurel Bay Site

TestAmerica Job ID: 490-26223-1

. .

Lab Sample ID: 490-26223-2

Matrix: Solid

Percent Solids: 92.3

Client	Sample	ID: 1209	Cardinal
--------	--------	----------	----------

Date Collected: 05/01/13 13:30 Date Received: 05/08/13 08:00

General Chemistry

Analyte

Percent Solids

Method: 8260B - Volatile Orga Analyte		Qualifier	RL	MDL	Unit	D	Prepared	Analyzed	Dil Fac
Benzene	ND	Owner or a	0.00263	0.000879		77	05/10/13 11:28	05/13/13 17:32	1
Ethylbenzene	ND		0.00263	0.000879	mg/Kg	3.7	05/10/13 11:28	05/13/13 17:32	1
Naphthalene	ND		0.00656	0.00223	mg/Kg	3,5	05/10/13 11:28	05/13/13 17:32	-1
Toluene	ND		0.00263	0.000971	mg/Kg	33	05/10/13 11:28	05/13/13 17:32	1
Xylenes, Total	ND		0.00656	0.000879		n	05/10/13 11:28	05/13/13 17:32	-1
Surrogate	%Recovery	Qualifier	Limits				Prepared	Analyzed	Dil Fac
1,2-Dichloroethane-d4 (Surr)	103		70 - 130				05/10/13 11:28	05/13/13 17:32	1
4-Bromofluorobenzene (Surr)	102		70 - 130				05/10/13 11:28	05/13/13 17:32	1
Dibromofluoromethane (Surr)	100		70 - 130				05/10/13 11:28	05/13/13 17:32	1
Toluene-d8 (Surr)	111		70 - 130				05/10/13 11:28	05/13/13 17:32	1
Method: 8270D - Semivolatile	Organic Compou	nds (GC/MS	5)						
Analyte	Result	Qualifier	RL	MDL	Unit	D	Prepared	Analyzed	Dil Fac
Acenaphthene	ND		0.0712	0.0106	mg/Kg	23	05/10/13 06:33	05/10/13 23:15	1
Acenaphthylene	ND		0.0712	0.00956	mg/Kg	13	05/10/13 06:33	05/10/13 23:15	1
Anthracene	ND		0.0712	0.00956	mg/Kg	321	05/10/13 06:33	05/10/13 23:15	1
Benzo[a]anthracene	ND		0.0712	0.0159	mg/Kg	3,7	05/10/13 06:33	05/10/13 23:15	1
Benzo[a]pyrene	ND		0.0712	0.0127	mg/Kg	32	05/10/13 06:33	05/10/13 23:15	1
Benzo[b]fluoranthene	ND		0.0712	0.0127	mg/Kg	(3)	05/10/13 06:33	05/10/13 23:15	1
Benzo[g,h,i]perylene	ND		0.0712	0.00956	mg/Kg	10	05/10/13 06:33	05/10/13 23:15	1
Benzo[k]fluoranthene	ND		0.0712	0.0149	mg/Kg	52	05/10/13 06:33	05/10/13 23:15	1
1-Methylnaphthalene	ND		0.0712	0.0149	mg/Kg	.23	05/10/13 06:33	05/10/13 23:15	1.
Pyrene	ND		0.0712	0.0127	mg/Kg	325	05/10/13 06:33	05/10/13 23:15	1
Phenanthrene	ND		0.0712	0.00956	mg/Kg	- 0	05/10/13 06:33	05/10/13 23:15	1
Chrysene	ND		0.0712	0.00956	mg/Kg	20	05/10/13 06:33	05/10/13 23:15	1
Dibenz(a,h)anthracene	ND		0.0712	0.00744	mg/Kg	12	05/10/13 06:33	05/10/13 23:15	1
Fluoranthene	ND		0.0712	0.00956	mg/Kg	972	05/10/13 06:33	05/10/13 23:15	1
Fluorene	ND		0.0712	0.0127	mg/Kg	83	05/10/13 06:33	05/10/13 23:15	1
Indeno[1,2,3-cd]pyrene	ND		0.0712	0.0106	mg/Kg	E	05/10/13 06:33	05/10/13 23:15	1
Naphthalene	ND		0.0712	0.00956	mg/Kg	77	05/10/13 06:33	05/10/13 23:15	-1
2-Methylnaphthalene	ND		0.0712	0.0170	mg/Kg	TI.	05/10/13 06:33	05/10/13 23:15	1
Surrogate	%Recovery	Qualifier	Limits				Prepared	Analyzed	Dil Fac
2-Fluorobiphenyl (Surr)	63		29 - 120				05/10/13 06:33	05/10/13 23:15	1
Terphenyl-d14 (Surr)	72		13 - 120				05/10/13 06:33	05/10/13 23:15	1
Nitrobenzene-d5 (Surr)	54		27 - 120				05/10/13 06:33	05/10/13 23:15	1

Analyzed

05/10/13 10:36

Prepared

Dil Fac

RL

0.10

RL Unit

0.10 %

Result Qualifier

Client: Environmental Enterprise Group Project/Site: EEG Laurel Bay Site TestAmerica Job ID: 490-26223-1

Lab Sample ID: 490-26223-3 Matrix: Solid

Percent Solids: 88.2

Client	Sample	ID:	360	Aspen

Date Collected: 05/02/13 11:45 Date Received: 05/08/13 08:00

Analyte

Percent Solids

								i crociii con	GO. 00.2
Method: 8260B - Volatile Orga									
Analyte		Qualifier	RL		Unit	D	Prepared	Analyzed	Dil Fac
Benzene	ND		0.00185	0.000619	mg/Kg	ū	05/10/13 11:28	05/13/13 18:03	1
Ethylbenzene	ND		0.00185	0.000619	mg/Kg	13	05/10/13 11:28	05/13/13 18:03	1
Naphthalene	0.0208		0.00462	0.00157	mg/Kg	, CE	05/10/13 11:28	05/13/13 18:03	1
Toluene	ND		0.00185	0.000684	mg/Kg		05/10/13 11:28	05/13/13 18:03	1
Xylenes, Total	ND		0.00462	0.000619	mg/Kg	IF	05/10/13 11:28	05/13/13 18:03	1
Surrogate	%Recovery	Qualifier	Limits				Prepared	Analyzed	Dil Fac
1,2-Dichloroethane-d4 (Surr)	99		70 - 130				05/10/13 11:28	05/13/13 18:03	1
4-Bromofluorobenzene (Surr)	98		70 - 130				05/10/13 11:28	05/13/13 18:03	1
Dibromofluoromethane (Surr)	99		70 - 130				05/10/13 11:28	05/13/13 18:03	1
Toluene-d8 (Surr)	112		70 - 130				05/10/13 11:28	05/13/13 18:03	1
Method: 8270D - Semivolatile	Organic Compou	nds (GC/MS	S)						
Analyte		Qualifier	RL	MDL	Unit	D	Prepared	Analyzed	Dil Fac
Acenaphthene	ND		0.0754	0.0112	mg/Kg	13	05/10/13 06:33	05/10/13 23:40	1
Acenaphthylene	ND		0.0754	0.0101	mg/Kg	Ø	05/10/13 06:33	05/10/13 23:40	1
Anthracene	ND		0.0754	0.0101	mg/Kg	337	05/10/13 06:33	05/10/13 23:40	1
Benzo[a]anthracene	ND		0.0754	0.0169	mg/Kg	п	05/10/13 06:33	05/10/13 23:40	1
Benzo[a]pyrene	ND		0.0754	0.0135	mg/Kg	13	05/10/13 06:33	05/10/13 23:40	1
Benzo[b]fluoranthene	ND		0.0754	0.0135	mg/Kg	17	05/10/13 06:33	05/10/13 23:40	1
Benzo[g,h,i]perylene	ND		0.0754	0.0101	mg/Kg	12	05/10/13 06:33	05/10/13 23:40	1
Benzo[k]fluoranthene	ND		0.0754	0.0157	mg/Kg	LT.	05/10/13 06:33	05/10/13 23:40	1
1-Methylnaphthalene	ND		0.0754	0.0157	mg/Kg	E E	05/10/13 06:33	05/10/13 23:40	1
Pyrene	0.0552	J	0.0754	0.0135	mg/Kg	tt	05/10/13 06:33	05/10/13 23:40	1
Phenanthrene	ND		0.0754	0.0101	mg/Kg	n	05/10/13 06:33	05/10/13 23:40	1
Chrysene	ND		0.0754	0.0101	mg/Kg	E.	05/10/13 06:33	05/10/13 23:40	1
Dibenz(a,h)anthracene	ND		0.0754	0,00787	mg/Kg	E.	05/10/13 06:33	05/10/13 23:40	1
Fluoranthene	ND		0.0754	0.0101	mg/Kg	17	05/10/13 06:33	05/10/13 23:40	1
Fluorene	ND		0.0754	0.0135	mg/Kg	E.	05/10/13 06:33	05/10/13 23:40	1
Indeno[1,2,3-cd]pyrene	ND		0.0754	0.0112	mg/Kg	13	05/10/13 06:33	05/10/13 23:40	1
Naphthalene	ND		0.0754	0.0101	mg/Kg	to-	05/10/13 06:33	05/10/13 23:40	1
2-Methylnaphthalene	ND		0.0754	0.0180	mg/Kg	п	05/10/13 06:33	05/10/13 23:40	1
Surrogate	%Recovery	Qualifier	Limits				Prepared	Analyzed	Dil Fac
2-Fluorobiphenyl (Surr)	40		29 - 120				05/10/13 06:33	05/10/13 23:40	1
Terphenyl-d14 (Surr)	56		13 - 120				05/10/13 06:33	05/10/13 23:40	1
Nitrobenzene-d5 (Surr)	43		27 - 120				05/10/13 06:33	05/10/13 23:40	1
General Chemistry									
	T	0	-	-	11.44	-	The second section	American Views	D#

Analyzed

05/10/13 10:36

Dil Fac

RL

0.10

RL Unit

0.10 %

Prepared

Result Qualifier

Client: Environmental Enterprise Group Project/Site: EEG Laurel Bay Site

TestAmerica Job ID: 490-26223-1

Client Sample ID: 404 Elderberry

Date Collected: 04/29/13 12:30 Date Received: 05/08/13 08:00

Analyte

Percent Solids

Lab Sample ID: 490-26223-4

Matrix: Solid

Percent Solids: 92.3

rate Received. 05/06/15 06.00								reicent son	us. 32.5
Method: 8260B - Volatile Orga	nic Compounds	(GC/MS)							
Analyte	Result	Qualifier	RL	MDL	Unit	D	Prepared	Analyzed	Dil Fac
Benzene	ND		0.00222	0.000743	mg/Kg	Ø	05/10/13 11:28	05/11/13 17:33	1
Ethylbenzene	ND		0.00222	0.000743	mg/Kg	n	05/10/13 11:28	05/11/13 17:33	1
Naphthalene	ND		0.00554	0.00188	mg/Kg	13	05/10/13 11:28	05/11/13 17:33	1
Toluene	ND		0.00222	0.000820	mg/Kg	12	05/10/13 11:28	05/11/13 17:33	1
Xylenes, Total	ND		0.00554	0.000743	mg/Kg	n	05/10/13 11:28	05/11/13 17:33	1
Surrogate	%Recovery	Qualifier	Limits				Prepared	Analyzed	Dil Fac
1,2-Dichloroethane-d4 (Surr)	100		70 - 130				05/10/13 11:28	05/11/13 17:33	1
4-Bromofluorobenzene (Surr)	101		70 - 130				05/10/13 11:28	05/11/13 17:33	- 1
Dibromofluoromethane (Surr)	.99		70 - 130				05/10/13 11:28	05/11/13 17:33	1
Toluene-d8 (Surr)	109		70 - 130				05/10/13 11:28	05/11/13 17:33	1
Method: 8270D - Semivolatile	Organic Compou	inds (GC/MS	S)						
Analyte	Result	Qualifier	RL	MDL	Unit	D	Prepared	Analyzed	Dil Fac
Acenaphthene	ND		0.0715	0.0107	mg/Kg	83	05/10/13 06:33	05/11/13 00:07	1
Acenaphthylene	ND		0.0715	0.00961	mg/Kg	B	05/10/13 06:33	05/11/13 00:07	1
Anthracene	ND		0.0715	0.00961	mg/Kg	10	05/10/13 06:33	05/11/13 00:07	1
Benzo[a]anthracene	ND		0.0715	0.0160	mg/Kg	573	05/10/13 06:33	05/11/13 00:07	1
Benzo[a]pyrene	ND		0.0715	0.0128	mg/Kg	33	05/10/13 06:33	05/11/13 00:07	- 1
Benzo[b]fluoranthene	ND		0.0715	0.0128	mg/Kg	13	05/10/13 06:33	05/11/13 00:07	1
Benzo[g,h,i]perylene	ND		0.0715	0.00961	mg/Kg	E	05/10/13 06:33	05/11/13 00:07	1
Benzo[k]fluoranthene	ND		0.0715	0.0149	mg/Kg	22	05/10/13 06:33	05/11/13 00:07	1
1-Methylnaphthalene	ND		0.0715	0.0149	mg/Kg	52	05/10/13 06:33	05/11/13 00:07	1
Pyrene	ND		0.0715	0.0128	mg/Kg	32	05/10/13 06:33	05/11/13 00:07	1
Phenanthrene	ND		0.0715	0.00961	mg/Kg	-	05/10/13 06:33	05/11/13 00:07	1
Chrysene	ND		0.0715	0.00961	mg/Kg	D	05/10/13 06:33	05/11/13 00:07	1
Dibenz(a,h)anthracene	ND		0.0715	0.00747	mg/Kg	10	05/10/13 06:33	05/11/13 00:07	1
Fluoranthene	ND		0.0715	0.00961	mg/Kg	521	05/10/13 06:33	05/11/13 00:07	1
Fluorene	ND		0.0715	0.0128	mg/Kg	25	05/10/13 06:33	05/11/13 00:07	1
Indeno[1,2,3-cd]pyrene	ND		0.0715	0.0107	mg/Kg	D.	05/10/13 06:33	05/11/13 00:07	- 1
Naphthalene	ND		0.0715	0.00961	mg/Kg	-52	05/10/13 06:33	05/11/13 00:07	1
2-Methylnaphthalene	ND		0.0715	0.0171	mg/Kg	82	05/10/13 06:33	05/11/13 00:07	1
Surrogate	%Recovery	Qualifier	Limits				Prepared	Analyzed	Dil Fac
2-Fluorobiphenyl (Surr)	42		29 - 120				05/10/13 06:33	05/11/13 00:07	1
Terphenyl-d14 (Surr)	60		13 - 120				05/10/13 06:33	05/11/13 00:07	1
Nitrobenzene-d5 (Surr)	43		27 - 120				05/10/13 06:33	05/11/13 00:07	1
General Chemistry									
ALCOHOL:	D	O		DI	Hall		Deserved	Analyzad	Dil Ess

Analyzed

05/10/13 10:36

Dil Fac

RL

0.10

RL Unit

0.10 %

Prepared

Result Qualifier

Client: Environmental Enterprise Group Project/Site: EEG Laurel Bay Site

Client Sample ID: 655 Camellia

Date Collected: 04/30/13 15:00 Date Received: 05/08/13 08:00

Analyte

Percent Solids

TestAmerica Job ID: 490-26223-1

Lab Sample ID: 490-26223-5

Matrix: Solid
Percent Solids: 89.8

Analyte	Result	Qualifier	RL	MDL	Unit	D	Prepared	Analyzed	Dil Fac
Benzene	ND		0.00235	0.000787	mg/Kg	12	05/10/13 11:28	05/13/13 18:33	- 11
Ethylbenzene	ND		0.00235	0.000787	mg/Kg	33	05/10/13 11:28	05/13/13 18:33	1
Naphthalene	ND		0.00587	0.00200	mg/Kg	33	05/10/13 11:28	05/13/13 18:33	1
Toluene	ND		0.00235	0.000869	mg/Kg	a	05/10/13 11:28	05/13/13 18:33	1
Xylenes, Total	ND		0.00587	0.000787	mg/Kg	D	05/10/13 11:28	05/13/13 18:33	1
Surrogate	%Recovery	Qualifier	Limits				Prepared	Analyzed	Dil Fa
1,2-Dichloroethane-d4 (Surr)	102		70 - 130				05/10/13 11:28	05/13/13 18:33	
4-Bromofluorobenzene (Surr)	106		70 - 130				05/10/13 11:28	05/13/13 18:33	11
Dibromofluoromethane (Surr)	99		70 - 130				05/10/13 11:28	05/13/13 18:33	19
Toluene-d8 (Surr)	102		70 - 130				05/10/13 11:28	05/13/13 18:33	1
Method: 8270D - Semivolatile	Organic Compou	nds (GC/MS	S)						
Analyte		Qualifier	RL	MDL	Unit	D	Prepared	Analyzed	Dil Fac
Acenaphthene	ND		0.0746	0.0111	mg/Kg	32	05/10/13 06:33	05/11/13 00:33	1
Acenaphthylene	ND		0.0746	0.0100	mg/Kg	132	05/10/13 06:33	05/11/13 00:33	1
Anthracene	ND		0.0746	0.0100	mg/Kg	832	05/10/13 06:33	05/11/13 00:33	-1
Benzo[a]anthracene	ND		0.0746	0.0167	mg/Kg	E	05/10/13 06:33	05/11/13 00:33	1
Benzo[a]pyrene	ND		0.0746	0.0134	mg/Kg	n	05/10/13 06:33	05/11/13 00:33	-1
Benzo[b]fluoranthene	ND		0.0746	0.0134	mg/Kg	12	05/10/13 06:33	05/11/13 00:33	1
Benzo[g,h,i]perylene	ND		0.0746	0.0100	mg/Kg	12	05/10/13 06:33	05/11/13 00:33	1
Benzo[k]fluoranthene	ND		0.0746	0.0156	mg/Kg	XI.	05/10/13 06:33	05/11/13 00:33	1
1-Methylnaphthalene	ND		0.0746	0.0156	mg/Kg	n	05/10/13 06:33	05/11/13 00:33	1
Pyrene	ND		0.0746	0.0134	mg/Kg	D	05/10/13 06:33	05/11/13 00:33	1
Phenanthrene	ND		0.0746	0.0100	mg/Kg	n	05/10/13 06:33	05/11/13 00:33	1
Chrysene	ND		0.0746	0.0100	mg/Kg	305	05/10/13 06:33	05/11/13 00:33	1
Dibenz(a,h)anthracene	ND		0.0746	0.00780	mg/Kg	121	05/10/13 06:33	05/11/13 00:33	1
Fluoranthene	ND		0.0746	0.0100	mg/Kg	Ei	05/10/13 06:33	05/11/13 00:33	1
Fluorene	ND		0.0746	0.0134	mg/Kg	12	05/10/13 06:33	05/11/13 00:33	1
Indeno[1,2,3-cd]pyrene	ND		0.0746	0.0111	mg/Kg	C	05/10/13 06:33	05/11/13 00:33	1
Naphthalene	ND		0.0746	0.0100	mg/Kg	tr.	05/10/13 06:33	05/11/13 00:33	1
2-Methylnaphthalene	ND		0.0746	0.0178	mg/Kg	п	05/10/13 06:33	05/11/13 00:33	1
Surrogate	%Recovery	Qualifier	Limits				Prepared	Analyzed	Dil Fac
2-Fluorobiphenyl (Surr)	40		29 - 120				05/10/13 06:33	05/11/13 00:33	1
Terphenyl-d14 (Surr)	40		13 - 120				05/10/13 06:33	05/11/13 00:33	1
Nitrobenzene-d5 (Surr)	36		27 - 120				05/10/13 06:33	05/11/13 00:33	1
General Chemistry									
		0	-	-	**	-			

Analyzed

05/10/13 10:36

Dil Fac

RL

0.10

RL Unit

0.10 %

Prepared

Result Qualifier

Client: Environmental Enterprise Group Project/Site: EEG Laurel Bay Site

TestAmerica Job ID: 490-26223-1

Client Sample ID: 1328 Albatross

Date Collected: 05/01/13 15:15 Date Received: 05/08/13 08:00

Analyte

Percent Solids

Lab Sample ID: 490-26223-6

Matrix: Solid

	**	ICI		^.	٠	01	
Percen	t	So	li	ds	:	87	.2

Analyte	Result	Qualifier	RL	MDL	Unit	D	Prepared	Analyzed	Dil Fac
Benzene	ND		0.00300	0.00100	mg/Kg	23	05/10/13 11:28	05/13/13 19:03	
Ethylbenzene	ND		0.00300	0.00100	mg/Kg	XI.	05/10/13 11:28	05/13/13 19:03	13
Naphthalene	0.00499	J	0.00750	0.00255	mg/Kg	22	05/10/13 11:28	05/13/13 19:03	13
Toluene	ND		0.00300	0.00111	mg/Kg	H	05/10/13 11:28	05/13/13 19:03	
Xylenes, Total	0.0110		0.00750	0.00100	mg/Kg	2,2	05/10/13 11:28	05/13/13 19:03	9
Surrogate	%Recovery	Qualifier	Limits				Prepared	Analyzed	Dil Fa
1,2-Dichloroethane-d4 (Surr)	98		70 - 130				05/10/13 11:28	05/13/13 19:03	
4-Bromofluorobenzene (Surr)	118		70 - 130				05/10/13 11:28	05/13/13 19:03	
Dibromofluoromethane (Surr)	99		70 - 130				05/10/13 11:28	05/13/13 19:03	1 1
Toluene-d8 (Surr)	107		70 - 130				05/10/13 11:28	05/13/13 19:03	1
Method: 8270D - Semivolatile	Organic Compou	nds (GC/M	S)						
Analyte	Result	Qualifier	RL	MDL	Unit	D	Prepared	Analyzed	Dil Fac
Acenaphthene	ND		0.0758	0.0113	mg/Kg	D	05/10/13 06:33	05/10/13 21:32	1
Acenaphthylene	ND		0.0758	0.0102	mg/Kg	n	05/10/13 06:33	05/10/13 21:32	ld.
Anthracene	ND		0.0758	0.0102	mg/Kg	ū	05/10/13 06:33	05/10/13 21:32	
Benzo[a]anthracene	0.465		0.0758	0.0170	mg/Kg	-03	05/10/13 06:33	05/10/13 21:32	1
Benzo[a]pyrene	0.105		0.0758	0.0136	mg/Kg	- 12	05/10/13 06:33	05/10/13 21:32	18
Benzo[b]fluoranthene	0.329		0.0758	0.0136	mg/Kg	D	05/10/13 06:33	05/10/13 21:32	
Benzo[g,h,i]perylene	0.0396	J	0.0758	0.0102	mg/Kg	12	05/10/13 06:33	05/10/13 21:32	11
Benzo[k]fluoranthene	0.149		0.0758	0.0158	mg/Kg	DE.	05/10/13 06:33	05/10/13 21:32	1
1-Methylnaphthalene	ND		0.0758	0.0158	mg/Kg	Ø	05/10/13 06:33	05/10/13 21:32	9
Pyrene	1.26		0.0758	0.0136	mg/Kg	O	05/10/13 06:33	05/10/13 21:32	-
Phenanthrene	0.253		0.0758	0.0102	mg/Kg	53	05/10/13 06:33	05/10/13 21:32	-
Chrysene	0.368		0.0758	0.0102	mg/Kg	II.	05/10/13 06:33	05/10/13 21:32	
Dibenz(a,h)anthracene	ND		0.0758	0.00792	mg/Kg	13	05/10/13 06:33	05/10/13 21:32	
Fluoranthene	1.39		0.0758	0.0102	mg/Kg	33	05/10/13 06:33	05/10/13 21:32	Ť
Fluorene	ND		0.0758	0.0136	mg/Kg	13	05/10/13 06:33	05/10/13 21:32	1
Indeno[1,2,3-cd]pyrene	0.0532	J	0.0758	0.0113	mg/Kg	-01	05/10/13 06:33	05/10/13 21:32	- 3
Naphthalene	ND		0.0758	0.0102	mg/Kg	5.2	05/10/13 06:33	05/10/13 21:32	1
2-Methylnaphthalene	ND		0.0758	0.0181	mg/Kg	a	05/10/13 06:33	05/10/13 21:32	1
Surrogate	%Recovery	Qualifier	Limits				Prepared	Analyzed	Dil Fac
2-Fluorobiphenyl (Surr)	27	X	29 - 120				05/10/13 06:33	05/10/13 21:32	1
Terphenyl-d14 (Surr)	40		13 - 120				05/10/13 06:33	05/10/13 21:32	1
Nitrobenzene-d5 (Surr)	23	X	27 - 120				05/10/13 06:33	05/10/13 21:32	7
General Chemistry									
Analida	D	O	0.1	DI.	11-16	-	D	****	

Analyzed

05/10/13 10:36

Dil Fac

Prepared

RL

0.10

RL Unit

0.10 %

Result Qualifier

Client: Environmental Enterprise Group Project/Site: EEG Laurel Bay Site TestAmerica Job ID: 490-26223-1

Lab Sample ID: 490-26223-7

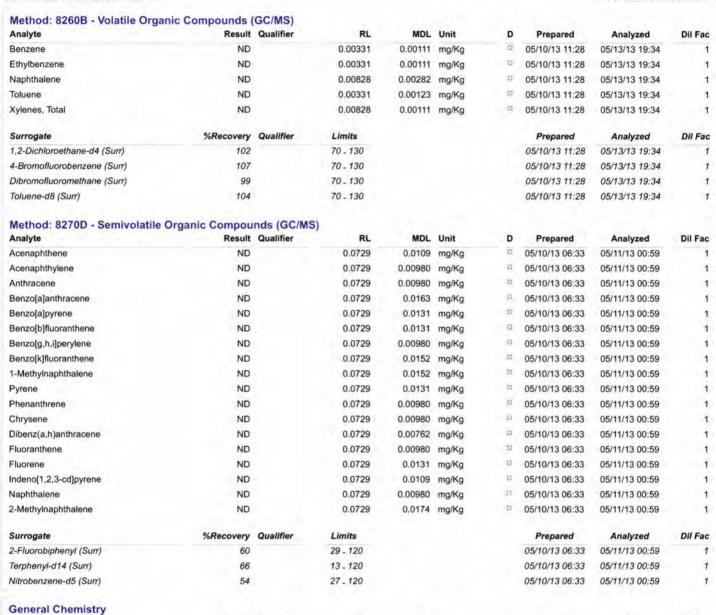
Matrix: Solid Percent Solids: 90.3

Client Sample ID: 364 Aspen

Date Collected: 05/02/13 14:30 Date Received: 05/08/13 08:00

Analyte

Percent Solids



Analyzed

05/10/13 10:36

Dil Fac

RL

0.10

RL

0.10

Unit

9/6

D

Prepared

Result Qualifier

Client: Environmental Enterprise Group Project/Site: EEG Laurel Bay Site

TestAmerica Job ID: 490-26223-1

Method: 8260B - Volatile Organic Compounds (GC/MS)

Lab Sample ID: 490-26201-B-7-D MS

Lab Sample ID: 490-26201-B-7-E MSD

Matrix: Solid

Matrix: Solid

Analysis Batch: 78559

Client Sample ID: Matrix Spike

Prep Type: Total/NA

Prep Batch: 78371

The state of the s	Sample	Sample	Spike	MS	MS				%Rec.
Analyte	Result	Qualifier	Added	Result	Qualifier	Unit	D	%Rec	Limits
Benzene	0.00861		0.0443	0.03718		mg/Kg		64	31 - 143
Ethylbenzene	0.000939	J	0.0443	0.02574		mg/Kg		56	23 - 161
Naphthalene	ND		0.0443	0.008705		mg/Kg		20	10 - 176
Toluene	0.00560		0.0443	0.03387		mg/Kg		64	30 - 155
Xylenes, Total	0.00403	J	0.133	0.07647		mg/Kg		54	25 - 162

MS MS

Surrogate	%Recovery	Qualifier	Limits
1,2-Dichloroethane-d4 (Surr)	98		70 - 130
4-Bromofluorobenzene (Surr)	121		70 - 130
Dibromofluoromethane (Surr)	102		70 - 130
Toluene-d8 (Surr)	117		70 - 130

Client Sample ID: Matrix Spike Duplicate

Prep Type: Total/NA

Prep Batch: 78371

Analysis Batch: 78559 Spike MSD MSD %Rec. RPD Sample Sample Analyte Result Qualifier Added Result Qualifier Unit %Rec Limits RPD Limit Benzene 0.00861 0.0478 0.03791 mg/Kg 61 2 50 Ethylbenzene 0.000939 J 0.0478 0.02799 mg/Kg 57 23 - 161 8 50 0.009615 mg/Kg 20 10 - 176 10 50 Naphthalene ND 0.0478 Toluene 0.00560 0.0478 0.03760 mg/Kg 67 30 - 155 10 50 0.00403 J 0.143 0.08275 mg/Kg 55 25 - 162 8 50 Xylenes, Total

MSD MSD

Surrogate	%Recovery	Qualifier	Limits
1,2-Dichloroethane-d4 (Surr)	103		70 - 130
4-Bromofluorobenzene (Surr)	127		70 - 130
Dibromofluoromethane (Surr)	101		70 - 130
Toluene-d8 (Surr)	115		70 - 130

Lab Sample ID: MB 490-78559/6

Matrix: Solid

Analysis Batch: 78559

Client Sample ID: Method Blank

Prep Type: Total/NA

	IVID	IVID							
Analyte	Result	Qualifier	RL	MDL	Unit	D	Prepared	Analyzed	Dil Fac
Benzene	ND		0.00200	0.000670	mg/Kg			05/11/13 09:59	1
Ethylbenzene	ND		0.00200	0.000670	mg/Kg			05/11/13 09:59	1
Naphthalene	ND		0.00500	0.00170	mg/Kg			05/11/13 09:59	1
Toluene	ND		0.00200	0.000740	mg/Kg			05/11/13 09:59	1
Xylenes, Total	ND		0.00500	0.000670	mg/Kg			05/11/13 09:59	1

d Analyzed	Dil Fac
05/11/13 09:59	1
05/11/13 09:59	1
05/11/13 09:59	1
05/11/13 09:59	1
re	05/11/13 09:59 05/11/13 09:59 05/11/13 09:59

TestAmerica Nashville

Page 13 of 28

Client: Environmental Enterprise Group Project/Site: EEG Laurel Bay Site

TestAmerica Job ID: 490-26223-1

Method: 8260B - Volatile Organic Compounds (GC/MS) (Continued)

Lab Sample ID: LCS 490-78559/3

Matrix: Solid

Analysis Batch: 78559

Client	Sample II	: Lab	Control	Sample
		Den	Tunne ?	Total/NIA

Prep Type: Total/NA

	%Rec.
t D %Rec	Limits
/Kg 113	75 - 127
/Kg 115	80 - 134
/Kg 109	69 - 150
/Kg 115	80 - 132
/Kg 118	80 - 137
g	g/Kg 115 g/Kg 118

LCS LCS

Surrogate	%Recovery	Qualifier	Limits
1,2-Dichloroethane-d4 (Surr)	100		70 - 130
4-Bromofluorobenzene (Surr)	98		70 - 130
Dibromofluoromethane (Surr)	101		70 - 130
Toluene-d8 (Surr)	107		70 - 130

Lab Sample ID: LCSD 490-78559/4

Matrix: Solid

Analysis Batch: 78559

Client	Sample	ID:	Lab	Contr	ol	Sample	Dup	
				-	_			

Prep Type: Total/NA

	Spike	LCSD	LCSD				%Rec.		RPD
Analyte	Added	Result	Qualifier	Unit	D	%Rec	Limits	RPD	Limit
Benzene	0.0500	0.05125		mg/Kg		103	75 - 127	9	50
Ethylbenzene	0.0500	0.05195		mg/Kg		104	80 - 134	10	50
Naphthalene	0.0500	0.05374		mg/Kg		107	69 - 150	2	50
Toluene	0.0500	0.05153		mg/Kg		103	80 - 132	11	50
Xylenes, Total	0.150	0.1583		mg/Kg		106	80 - 137	11	50

LCSD LCSD

Surrogate	%Recovery	Qualifier	Limits
1,2-Dichloroethane-d4 (Surr)	101		70 - 130
4-Bromofluorobenzene (Surr)	97		70 - 130
Dibromofluoromethane (Surr)	102		70 - 130
Toluene-d8 (Surr)	104		70 - 130

Client Sample ID: Method Blank

Prep Type: Total/NA

Matrix: Solid

Analysis Batch: 78755

Lab Sample ID: MB 490-78755/6

	III.D	1110							
Analyte	Result	Qualifier	RL	MDL	Unit	D	Prepared	Analyzed	Dil Fac
Benzene	ND		0.00200	0.000670	mg/Kg			05/13/13 11:59	1
Ethylbenzene	ND		0.00200	0.000670	mg/Kg			05/13/13 11:59	.1
Naphthalene	ND		0.00500	0.00170	mg/Kg			05/13/13 11:59	1
Toluene	ND		0.00200	0.000740	mg/Kg			05/13/13 11:59	1
Xylenes, Total	ND		0.00500	0.000670	mg/Kg			05/13/13 11:59	1

	MR MR				
Surrogate	%Recovery Qualifier	Limits	Prepared	Analyzed	Dil Fac
1,2-Dichloroethane-d4 (Surr)	90	70 - 130		05/13/13 11:59	1
4-Bromofluorobenzene (Surr)	100	70 - 130		05/13/13 11:59	1
Dibromofluoromethane (Surr)	97	70 - 130		05/13/13 11:59	1
Toluene-d8 (Surr)	111	70 - 130		05/13/13 11:59	1

TestAmerica Nashville

Client: Environmental Enterprise Group Project/Site: EEG Laurel Bay Site

TestAmerica Job ID: 490-26223-1

П

Method: 8260B - Volatile Organic Compounds (GC/MS) (Continued)

Lab Sample ID: LCS 490-78755/3

Matrix: Solid

Analysis Batch: 78755

Client Sample ID: Lab Control Sample

Prep Type: Total/NA

	Эріке	LUS	LUS				%Rec.	
Analyte	Added	Result	Qualifier	Unit	D	%Rec	Limits	
Benzene	0.0500	0.05160		mg/Kg		103	75 - 127	
Ethylbenzene	0.0500	0.05280		mg/Kg		106	80 - 134	
Naphthalene	0.0500	0.05115		mg/Kg		102	69 - 150	
Toluene	0.0500	0.05241		mg/Kg		105	80 - 132	
Xylenes, Total	0.150	0.1616		mg/Kg		108	80 - 137	

LCS LCS

Surrogate	%Recovery	Qualifier	Limits
1,2-Dichloroethane-d4 (Surr)	100		70 - 130
4-Bromofluorobenzene (Surr)	96		70 - 130
Dibromofluoromethane (Surr)	103		70 - 130
Toluene-d8 (Surr)	105		70 - 130

Client Sample ID: Lab Control Sample Dup

Prep Type: Total/NA

Matrix: Solid

Analysis Batch: 78755

Lab Sample ID: LCSD 490-78755/4

Spike	LCSD	LCSD				%Rec.		RPD
Added	Result	Qualifier	Unit	D	%Rec	Limits	RPD	Limit
0.0500	0.05074		mg/Kg		101	75 - 127	2	50
0.0500	0.05239		mg/Kg		105	80 - 134	1	50
0.0500	0.05015		mg/Kg		100	69 - 150	2	50
0.0500	0.05187		mg/Kg		104	80 - 132	1	50
0.150	0.1586		mg/Kg		106	80 - 137	2	50
	Added 0.0500 0.0500 0.0500 0.0500	Added Result 0.0500 0.05074 0.0500 0.05239 0.0500 0.05015 0.0500 0.05187	Added Result Qualifier 0.0500 0.05074 0.0500 0.05239 0.0500 0.05015 0.0500 0.05187	Added Result 0.0500 Qualifier 0.05074 Unit mg/Kg 0.0500 0.05239 mg/Kg 0.0500 0.05015 mg/Kg 0.0500 0.05187 mg/Kg	Added Result Qualifier Unit D 0.0500 0.05074 mg/Kg 0.0500 0.05239 mg/Kg 0.0500 0.05015 mg/Kg 0.0500 0.05187 mg/Kg	Added Result Qualifier Unit D %Rec 0.0500 0.05074 mg/Kg 101 0.0500 0.05239 mg/Kg 105 0.0500 0.05015 mg/Kg 100 0.0500 0.05187 mg/Kg 104	Added Result Qualifier Unit D %Rec Limits 0.0500 0.05074 mg/Kg 101 75 - 127 0.0500 0.05239 mg/Kg 105 80 - 134 0.0500 0.05015 mg/Kg 100 69 - 150 0.0500 0.05187 mg/Kg 104 80 - 132	Added Result Qualifier Unit D %Rec Limits RPD 0.0500 0.05074 mg/Kg 101 75 - 127 2 0.0500 0.05239 mg/Kg 105 80 - 134 1 0.0500 0.05015 mg/Kg 100 69 - 150 2 0.0500 0.05187 mg/Kg 104 80 - 132 1

LCSD LCSD

Surrogate	%Recovery Qualifier	Limits
1,2-Dichloroethane-d4 (Surr)	98	70 - 130
4-Bromofluorobenzene (Surr)	96	70 - 130
Dibromofluoromethane (Surr)	101	70 - 130
Toluene-d8 (Surr)	104	70 - 130

Method: 8270D - Semivolatile Organic Compounds (GC/MS)

Lab Sample ID: MB 490-78307/1-A

Matrix: Solid

Analysis Batch: 78461

Client Sample ID: Method Blank	
Prep Type: Total/NA	

Prep Batch: 78307

1000,000	MB	MB						1000000	
Analyte	Result	Qualifier	RL	MDL	Unit	D	Prepared	Analyzed	Dil Fac
Acenaphthene	ND		0.0670	0.0100	mg/Kg		05/10/13 06:33	05/10/13 16:21	1
Acenaphthylene	ND		0.0670	0.00900	mg/Kg		05/10/13 06:33	05/10/13 16:21	1
Anthracene	ND		0.0670	0.00900	mg/Kg		05/10/13 06:33	05/10/13 16:21	1
Benzo[a]anthracene	ND		0.0670	0.0150	mg/Kg		05/10/13 06:33	05/10/13 16:21	1
Benzo[a]pyrene	ND		0.0670	0.0120	mg/Kg		05/10/13 06:33	05/10/13 16:21	-1
Benzo[b]fluoranthene	ND		0.0670	0.0120	mg/Kg		05/10/13 06:33	05/10/13 16:21	1
Benzo[g,h,i]perylene	ND		0.0670	0.00900	mg/Kg		05/10/13 06:33	05/10/13 16:21	1
Benzo[k]fluoranthene	ND		0.0670	0.0140	mg/Kg		05/10/13 06:33	05/10/13 16:21	1
1-Methylnaphthalene	ND		0.0670	0.0140	mg/Kg		05/10/13 06:33	05/10/13 16:21	1
Pyrene	ND		0.0670	0.0120	mg/Kg		05/10/13 06:33	05/10/13 16:21	1
Phenanthrene	ND		0.0670	0.00900	mg/Kg		05/10/13 06:33	05/10/13 16:21	1

TestAmerica Nashville

Page 15 of 28

5/22/2013

H

5

7

9

10

11

Client: Environmental Enterprise Group Project/Site: EEG Laurel Bay Site

TestAmerica Job ID: 490-26223-1

Client Sample ID: Method Blank Prep Type: Total/NA Prep Batch: 78307

Method: 8270D - Semivolatile Organic Compounds (GC/MS) (Continued)

Lab Sample ID: MB 490-78307/1-A

Matrix: Solid

Analysis Batch: 78461

	MB	MB							
Analyte	Result	Qualifier	RL	MDL	Unit	D	Prepared	Analyzed	Dil Fac
Chrysene	ND		0.0670	0.00900	mg/Kg		05/10/13 06:33	05/10/13 16:21	1
Dibenz(a,h)anthracene	ND		0.0670	0.00700	mg/Kg		05/10/13 06:33	05/10/13 16:21	1
Fluoranthene	ND		0.0670	0.00900	mg/Kg		05/10/13 06:33	05/10/13 16:21	1
Fluorene	ND		0.0670	0.0120	mg/Kg		05/10/13 06:33	05/10/13 16:21	1
Indeno[1,2,3-cd]pyrene	ND		0.0670	0.0100	mg/Kg		05/10/13 06:33	05/10/13 16:21	1
Naphthalene	ND		0.0670	0.00900	mg/Kg		05/10/13 06:33	05/10/13 16:21	1
2-Methylnaphthalene	ND		0.0670	0.0160	mg/Kg		05/10/13 06:33	05/10/13 16:21	1

	WB WI	MB MB					
Surrogate	%Recovery Qu	Qualifier L	Limits	Prepared	Analyzed	Dil Fac	
2-Fluorobiphenyl (Surr)	69	2	29 - 120	05/10/13 06:33	05/10/13 16:21	1	
Terphenyl-d14 (Surr)	77	1	13 - 120	05/10/13 06:33	05/10/13 16:21	1	
Nitrobenzene-d5 (Surr)	66	2	27 - 120	05/10/13 06:33	05/10/13 16:21	1	

Lab Sample ID: LCS 490-78307/2-A

Matrix: Solid

Analysis Batch: 78461

Client Sample ID: Lab Control Sample

Prep Type: Total/NA Prep Batch: 78307

	Spike	LCS	LCS				%Rec.
Analyte	Added	Result	Qualifier	Unit	D	%Rec	Limits
Acenaphthylene	1.67	1.086		mg/Kg		65	38 - 120
Anthracene	1.67	1.117		mg/Kg		67	46 - 124
Benzo[a]anthracene	1.67	1.077		mg/Kg		65	45 - 120
Benzo[a]pyrene	1.67	1.078		mg/Kg		65	45 - 120
Benzo[b]fluoranthene	1.67	1.103		mg/Kg		66	42 - 120
Benzo[g,h,i]perylene	1.67	1.150		mg/Kg		69	38 - 120
Benzo[k]fluoranthene	1.67	1.123		mg/Kg		67	42 - 120
1-Methylnaphthalene	1.67	1.050		mg/Kg		63	32 - 120
Pyrene	1.67	1.041		mg/Kg		62	43 - 120
Phenanthrene	1.67	1.090		mg/Kg		65	45 - 120
Chrysene	1.67	1.112		mg/Kg		67	43 - 120
Dibenz(a,h)anthracene	1.67	1.188		mg/Kg		71	32 - 128
Fluoranthene	1.67	1.124		mg/Kg		67	46 - 120
Fluorene	1.67	1.030		mg/Kg		62	42 - 120
Indeno[1,2,3-cd]pyrene	1.67	1.146		mg/Kg		69	41 - 121
Naphthalene	1.67	0.9698		mg/Kg		58	32 - 120
2-Methylnaphthalene	1.67	1.024		mg/Kg		61	28 - 120

Surrogate	%Recovery	Qualifier	Limits
2-Fluorobiphenyl (Surr)	62		29 - 120
Terphenyl-d14 (Surr)	73		13 - 120
Nitrobenzene-d5 (Surr)	58		27 120

Lab Sample ID: 490-26223-6 MS

Matrix: Solid

Analysis Batch: 78461									Prep Bat	ch: /830/
	Sample	Sample	ple Spike		MS				%Rec.	
Analyte	Result	Qualifier	Added	Result	Qualifier	Unit	D	%Rec	Limits	
Acenaphthylene	ND		1.89	0.9853		mg/Kg	n	52	25 - 120	
Anthracene	ND		1.89	1.246		ma/Ka	322	66	28 - 125	

TestAmerica Nashville

Prep Type: Total/NA

Client Sample ID: 1328 Albatross

Client: Environmental Enterprise Group Project/Site: EEG Laurel Bay Site

TestAmerica Job ID: 490-26223-1

Lab Sample ID: 490-26223-6 MS

Matrix: Solid

Analysis Batch: 78461

Client Sample ID: 1328 Albatross

Prep Type: Total/NA

Prep Batch: 78307

	Sample	Sample	Spike	MS	MS				%Rec.
Analyte	Result	Qualifier	Added	Result	Qualifier	Unit	D	%Rec	Limits
Benzo[a]anthracene	0.465		1.89	1.718		mg/Kg	D	66	23 - 120
Benzo[a]pyrene	0.105		1.89	1.358		mg/Kg	D	66	15 - 128
Benzo[b]fluoranthene	0.329		1.89	1.665		mg/Kg	23	71	12 - 133
Benzo[g,h,i]perylene	0.0396	J	1.89	1.196		mg/Kg	O.	61	22 - 120
Benzo[k]fluoranthene	0.149		1.89	1.258		mg/Kg	D	59	28 - 120
1-Methylnaphthalene	ND		1.89	0.7894		mg/Kg	O.	42	10 - 120
Pyrene	1.26		1.89	2.590		mg/Kg	O	71	20 - 123
Phenanthrene	0.253		1.89	1.479		mg/Kg	O	65	21 - 122
Chrysene	0.368		1.89	1.669		mg/Kg	Œ	69	20 - 120
Dibenz(a,h)anthracene	ND		1.89	1.225		mg/Kg	Œ	65	12 - 128
Fluoranthene	1.39		1.89	2.865		mg/Kg	p	78	10 - 143
Fluorene	ND		1.89	0.9926		mg/Kg	D	53	20 - 120
Indeno[1,2,3-cd]pyrene	0.0532	J	1.89	1.192		mg/Kg	2	60	22 - 121
Naphthalene	ND		1.89	0.7206		mg/Kg	O.	38	10 - 120
2-Methylnaphthalene	ND		1.89	0.7849		mg/Kg	0	42	13 - 120

Method: 8270D - Semivolatile Organic Compounds (GC/MS) (Continued)

Surrogate	%Recovery	Qualifier	Limits
2-Fluorobiphenyl (Surr)	40		29 - 120
Terphenyl-d14 (Surr)	62		13 - 120
Nitrobenzene-d5 (Surr)	35		27 - 120

Lab Sample ID: 490-26223-6 MSD

Matrix: Solid

Analysis Batch: 78461

Client	Sample	ID: 1328	Albatross
Cilent	Sample	ID: 1320	Albatross

Prep Type: Total/NA

Prep Batch: 78307

Allalysis batch. 10401									1100	Dateil.	10001
A CONTRACTOR OF THE PARTY OF TH	Sample	Sample	Spike	MSD	MSD				%Rec.		RPD
Analyte	Result	Qualifier	Added	Result	Qualifier	Unit	D	%Rec	Limits	RPD	Limit
Acenaphthylene	ND		1.87	1.155		mg/Kg	0	62	25 - 120	16	50
Anthracene	ND		1.87	1.314		mg/Kg	ZI.	70	28 - 125	5	49
Benzo[a]anthracene	0.465		1.87	1,590		mg/Kg	NO.	60	23 - 120	8	50
Benzo[a]pyrene	0.105		1.87	1.394		mg/Kg	EX.	69	15 - 128	3	50
Benzo[b]fluoranthene	0.329		1.87	1.555		mg/Kg	63	66	12 - 133	7	50
Benzo[g,h,i]perylene	0.0396	J	1.87	1.255		mg/Kg	KX	65	22 - 120	5	50
Benzo[k]fluoranthene	0.149		1.87	1.377		mg/Kg	17	66	28 - 120	9	45
1-Methylnaphthalene	ND		1.87	1.134		mg/Kg	П	61	10 - 120	36	50
Pyrene	1.26		1.87	1.843		mg/Kg	Ħ	31	20 - 123	34	50
Phenanthrene	0.253		1.87	1.386		mg/Kg	25	61	21 - 122	6	50
Chrysene	0.368		1.87	1.525		mg/Kg	H	62	20 - 120	9	49
Dibenz(a,h)anthracene	ND		1.87	1.338		mg/Kg	52	72	12 - 128	9	50
Fluoranthene	1.39		1.87	1.900		mg/Kg	33	27	10 - 143	41	50
Fluorene	ND		1.87	1.265		mg/Kg	23	68	20 - 120	24	50
Indeno[1,2,3-cd]pyrene	0.0532	J	1.87	1.306		mg/Kg	B	67	22 - 121	9	50
Naphthalene	ND		1.87	1.088		mg/Kg	12	58	10 - 120	41	50
2-Methylnaphthalene	ND		1.87	1.170		mg/Kg	- 12	63	13 - 120	39	50

Surrogate	%Recovery	Qualifier	Limits
2-Fluorobiphenyl (Surr)	51		29 - 120
Terphenyl-d14 (Surr)	69		13 - 120

TestAmerica Nashville

Client: Environmental Enterprise Group Project/Site: EEG Laurel Bay Site

TestAmerica Job ID: 490-26223-1

Method: 8270D - Semivolatile Organic Compounds (GC/MS) (Continued)

Lab Sample ID: 490-26223-6 MSD

Matrix: Solid

Surrogate

Analysis Batch: 78461

Nitrobenzene-d5 (Surr)

Client Sample ID: 1328 Albatross

Prep Type: Total/NA

MSD MSD

%Recovery Qualifier

Limits 27 - 120 54

Client Sample ID: 684 Camellia

Prep Batch: 78307

Method: Moisture - Percent Moisture

Lab Sample ID: 490-26223-1 DU

Matrix: Solid

Analysis Batch: 78389

Analyte

Percent Solids

Sample Sample Result Qualifier

90

DU DU Result Qualifier 91

Unit

D

RPD 0.6

Prep Type: Total/NA

Limit 20

RPD

QC Association Summary

Client: Environmental Enterprise Group Project/Site: EEG Laurel Bay Site

TestAmerica Job ID: 490-26223-1

2

GC/MS VOA

Prep Batch: 78371

mple ID	Prep Type	Matrix	Method	Prep Batch
ike	Total/NA	Solid	5035	
ike Duplicate	Total/NA	Solid	5035	
				ike Duplicate Total/NA Solid 5035

Prep Batch: 78425

Lab Sample ID	Client Sample ID	Prep Type	Matrix	Method	Prep Batch
490-26223-1	684 Camellia	Total/NA	Solid	5035	
490-26223-2	1209 Cardinal	Total/NA	Solid	5035	
490-26223-3	360 Aspen	Total/NA	Solid	5035	
490-26223-4	404 Elderberry	Total/NA	Solid	5035	
490-26223-5	655 Camellia	Total/NA	Solid	5035	
490-26223-6	1328 Albatross	Total/NA	Solid	5035	
490-26223-7	364 Aspen	Total/NA	Solid	5035	

Analysis Batch: 78559

William Strategic Vices					
Lab Sample ID	Client Sample ID	Prep Type	Matrix	Method	Prep Batch
490-26201-B-7-D MS	Matrix Spike	Total/NA	Solid	8260B	78371
490-26201-B-7-E MSD	Matrix Spike Duplicate	Total/NA	Solid	8260B	78371
490-26223-4	404 Elderberry	Total/NA	Solid	8260B	78425
LCS 490-78559/3	Lab Control Sample	Total/NA	Solid	8260B	
LCSD 490-78559/4	Lab Control Sample Dup	Total/NA	Solid	8260B	
MB 490-78559/6	Method Blank	Total/NA	Solid	8260B	

Analysis Batch: 78755

Lab Sample ID	Client Sample ID	Prep Type	Matrix	Method	Prep Batch
490-26223-1	684 Camellia	Total/NA	Solid	8260B	78425
490-26223-2	1209 Cardinal	Total/NA	Solid	8260B	78425
490-26223-3	360 Aspen	Total/NA	Solid	8260B	78425
490-26223-5	655 Camellia	Total/NA	Solid	8260B	78425
490-26223-6	1328 Albatross	Total/NA	Solid	8260B	78425
490-26223-7	364 Aspen	Total/NA	Solid	8260B	78425
LCS 490-78755/3	Lab Control Sample	Total/NA	Solid	8260B	
LCSD 490-78755/4	Lab Control Sample Dup	Total/NA	Solid	8260B	
MB 490-78755/6	Method Blank	Total/NA	Solid	8260B	

GC/MS Semi VOA

Prep Batch: 78307

ab Sample ID	Client Sample ID	Prep Type	Matrix	Method	Prep Batch
190-26223-1	684 Camellia	Total/NA	Solid	3550C	
190-26223-2	1209 Cardinal	Total/NA	Solid	3550C	
190-26223-3	360 Aspen	Total/NA	Solid	3550C	
190-26223-4	404 Elderberry	Total/NA	Solid	3550C	
190-26223-5	655 Camellia	Total/NA	Solid	3550C	
190-26223-6	1328 Albatross	Total/NA	Solid	3550C	
190-26223-6 MS	1328 Albatross	Total/NA	Solid	3550C	
90-26223-6 MSD	1328 Albatross	Total/NA	Solid	3550C	
190-26223-7	364 Aspen	Total/NA	Solid	3550C	
.CS 490-78307/2-A	Lab Control Sample	Total/NA	Solid	3550C	
MB 490-78307/1-A	Method Blank	Total/NA	Solid	3550C	

TestAmerica Nashville

QC Association Summary

Client: Environmental Enterprise Group Project/Site: EEG Laurel Bay Site

TestAmerica Job ID: 490-26223-1

GC/MS Semi VOA (Continued)

Analysis Batch: 78461

Lab Sample ID	Client Sample ID	Prep Type	Matrix	Method	Prep Batch
490-26223-1	684 Camellia	Total/NA	Solid	8270D	78307
490-26223-2	1209 Cardinal	Total/NA	Solid	8270D	78307
490-26223-3	360 Aspen	Total/NA	Solid	8270D	78307
490-26223-4	404 Elderberry	Total/NA	Solid	8270D	78307
490-26223-5	655 Camellia	Total/NA	Solid	8270D	78307
490-26223-6	1328 Albatross	Total/NA	Solid	8270D	78307
490-26223-6 MS	1328 Albatross	Total/NA	Solid	8270D	78307
490-26223-6 MSD	1328 Albatross	Total/NA	Solid	8270D	78307
490-26223-7	364 Aspen	Total/NA	Solid	8270D	78307
LCS 490-78307/2-A	Lab Control Sample	Total/NA	Solid	8270D	78307
MB 490-78307/1-A	Method Blank	Total/NA	Solid	8270D	78307

General Chemistry

Analysis Batch: 78389

Lab Sample ID	Client Sample ID	Prep Type	Matrix	Method	Prep Batch
490-26223-1	684 Camellia	Total/NA	Solid	Moisture	
490-26223-1 DU	684 Camellia	Total/NA	Solid	Moisture	
490-26223-2	1209 Cardinal	Total/NA	Solid	Moisture	
490-26223-3	360 Aspen	Total/NA	Solid	Moisture	
490-26223-4	404 Elderberry	Total/NA	Solid	Moisture	
490-26223-5	655 Camellia	Total/NA	Solid	Moisture	
490-26223-6	1328 Albatross	Total/NA	Solid	Moisture	
490-26223-7	364 Aspen	Total/NA	Solid	Moisture	

Lab Chronicle

Client: Environmental Enterprise Group Project/Site: EEG Laurel Bay Site

TestAmerica Job ID: 490-26223-1

ы

Client Sample ID: 684 Camellia

Date Collected: 04/30/13 14:15 Date Received: 05/08/13 08:00 Lab Sample ID: 490-26223-1

Matrix: Solid

Percent Solids: 90.1

	Batch	Batch		Dilution	Batch	Prepared		
Prep Type	Type	Method	Run	Factor	Number	or Analyzed	Analyst	Lab
Total/NA	Prep	5035			78425	05/10/13 11:28	ML	TAL NSH
Total/NA	Analysis	8260B		1	78755	05/13/13 17:02	KK	TAL NSH
Total/NA	Prep	3550C			78307	05/10/13 06:33	JP	TAL NSH
Total/NA	Analysis	8270D		1	78461	05/10/13 22:49	BS	TAL NSH
Total/NA	Analysis	Moisture		1	78389	05/10/13 10:36	RS	TAL NSH

Lab Sample ID: 490-26223-2

Matrix: Solid

Percent Solids: 92.3

Client Sample ID: 1209 Cardinal

Date Collected: 05/01/13 13:30 Date Received: 05/08/13 08:00

	Batch	Batch		Dilution	Batch	Prepared		
Prep Type	Type	Method	Run	Factor	Number	or Analyzed	Analyst	Lab
Total/NA	Prep	5035			78425	05/10/13 11:28	ML	TAL NSH
Total/NA	Analysis	8260B		1	78755	05/13/13 17:32	KK	TAL NSH
Total/NA	Prep	3550C			78307	05/10/13 06:33	JP	TAL NSH
Total/NA	Analysis	8270D		1	78461	05/10/13 23:15	BS	TAL NSH
Total/NA	Analysis	Moisture		1	78389	05/10/13 10:36	RS	TAL NSH

Client Sample ID: 360 Aspen

Date Collected: 05/02/13 11:45

Date Received: 05/08/13 08:00

Lab	Samp	e ID:	490-2	6223-3
-----	------	-------	-------	--------

Matrix: Solid Percent Solids: 88.2

	Batch	Batch		Dilution	Batch	Prepared		
Prep Type	Туре	Method	Run	Factor	Number	or Analyzed	Analyst	Lab
Total/NA	Prep	5035			78425	05/10/13 11:28	ML	TAL NSH
Total/NA	Analysis	8260B		1	78755	05/13/13 18:03	KK	TAL NSH
Total/NA	Prep	3550C			78307	05/10/13 06:33	JP	TAL NSH
Total/NA	Analysis	8270D		1	78461	05/10/13 23:40	BS	TAL NSH
Total/NA	Analysis	Moisture		1	78389	05/10/13 10:36	RS	TAL NSH

Client Sample ID: 404 Elderberry

Date Collected: 04/29/13 12:30

Date Received: 05/08/13 08:00

	4	12 212 1	A COLUMN TO SERVICE STATE OF THE PARTY OF TH	
ah Samn	le ID:	490-	26223-4	L

Matrix: Solid

Percent Solids: 92.3

	Batch	Batch		Dilution	Batch	Prepared		
Prep Type	Туре	Method	Run	Factor	Number	or Analyzed	Analyst	Lab
Total/NA	Prep	5035			78425	05/10/13 11:28	ML	TAL NSH
Total/NA	Analysis	8260B		1	78559	05/11/13 17:33	KK	TAL NSH
Total/NA	Prep	3550C			78307	05/10/13 06:33	JP	TAL NSH
Total/NA	Analysis	8270D		1	78461	05/11/13 00:07	BS	TAL NSH
Total/NA	Analysis	Moisture		1	78389	05/10/13 10:36	RS	TAL NSH

Lab Chronicle

Client: Environmental Enterprise Group Project/Site: EEG Laurel Bay Site

TestAmerica Job ID: 490-26223-1

Client Sample ID: 655 Camellia

Date Collected: 04/30/13 15:00 Date Received: 05/08/13 08:00

Lab Sample ID: 490-26223-5

Matrix: Solid

Percent Solids: 89.8

	Batch	Batch		Dilution	Batch	Prepared		
Prep Type	Туре	Method	Run	Factor	Number	or Analyzed	Analyst	Lab
Total/NA	Prep	5035			78425	05/10/13 11:28	ML	TAL NSH
Total/NA	Analysis	8260B		1	78755	05/13/13 18:33	KK	TAL NSH
Total/NA	Prep	3550C			78307	05/10/13 06:33	JP	TAL NSH
Total/NA	Analysis	8270D		1	78461	05/11/13 00:33	BS	TAL NSH
Total/NA	Analysis	Moisture		1	78389	05/10/13 10:36	RS	TAL NSH

Client Sample ID: 1328 Albatross

Date Collected: 05/01/13 15:15 Date Received: 05/08/13 08:00 Lab Sample ID: 490-26223-6

Matrix: Solid

Percent Solids: 87.2

	Batch	Batch	4	Dilution	Batch	Prepared	90000	1.1
Prep Type	Туре	Method	Run	Factor	Number	or Analyzed	Analyst	Lab
Total/NA	Prep	5035			78425	05/10/13 11:28	ML	TAL NSH
Total/NA	Analysis	8260B		1	78755	05/13/13 19:03	KK	TAL NSH
Total/NA	Prep	3550C			78307	05/10/13 06:33	JP	TAL NSH
Total/NA	Analysis	8270D		1	78461	05/10/13 21:32	BS	TAL NSH
Total/NA	Analysis	Moisture		1	78389	05/10/13 10:36	RS	TAL NSH

Client Sample ID: 364 Aspen Date Collected: 05/02/13 14:30

Date Received: 05/08/13 08:00

Lab Sample ID: 490-26223-7 Matrix: Solid

Percent Solids: 90.3

	Batch	Batch		Dilution	Batch	Prepared		
Prep Type	Туре	Method	Run	Factor	Number	or Analyzed	Analyst	Lab
Total/NA	Prep	5035			78425	05/10/13 11:28	ML	TAL NSH
Total/NA	Analysis	8260B		1	78755	05/13/13 19:34	KK	TAL NSH
Total/NA	Prep	3550C			78307	05/10/13 06:33	JP	TAL NSH
Total/NA	Analysis	8270D		1	78461	05/11/13 00:59	BS	TAL NSH
Total/NA	Analysis	Moisture		1	78389	05/10/13 10:36	RS	TAL NSH

Laboratory References:

TAL NSH = TestAmerica Nashville, 2960 Foster Creighton Drive, Nashville, TN 37204, TEL (615)726-0177

Method Summary

SW846 = "Test Methods For Evaluating Solid Waste, Physical/Chemical Methods", Third Edition, November 1986 And Its Updates.

TAL NSH = TestAmerica Nashville, 2960 Foster Creighton Drive, Nashville, TN 37204, TEL (615)726-0177

Client: Environmental Enterprise Group Project/Site: EEG Laurel Bay Site

Method Description

Percent Moisture

EPA = US Environmental Protection Agency

Volatile Organic Compounds (GC/MS)

Semivolatile Organic Compounds (GC/MS)

Method

8260B

8270D

Moisture

Protocol References:

Laboratory References:

TestAmerica Job ID: 490-26223-1

Laboratory

TAL NSH

TAL NSH

TAL NSH

Protocol

SW846

SW846

EPA

	-	
	٠.	







TestAmerica Nashville

Certification Summary

Client: Environmental Enterprise Group Project/Site: EEG Laurel Bay Site

TestAmerica Job ID: 490-26223-1

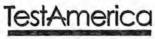
Laboratory: TestAmerica Nashville

All certifications held by this laboratory are listed. Not all certifications are applicable to this report.

Authority	Program	EPA Region	Certification ID	Expiration Date
	ACIL		393	10-30-13
A2LA	ISO/IEC 17025		0453.07	12-31-13
Alabama	State Program	4	41150	05-31-13
Alaska (UST)	State Program	10	UST-087	07-24-13
Arizona	State Program	9	AZ0473	05-05-14 *
Arkansas DEQ	State Program	6	88-0737	04-25-13 *
California	NELAP	9	1168CA	10-31-13
Connecticut	State Program	1	PH-0220	12-31-13
Florida	NELAP	4	E87358	06-30-13
Illinois	NELAP	5	200010	12-09-13
lowa	State Program	7	131	05-01-14
Kansas	NELAP	7	E-10229	10-31-13
Kentucky (UST)	State Program	4	19	09-15-13
Louisiana	NELAP	6	30613	06-30-13
Maryland	State Program	3	316	03-31-14
Massachusetts	State Program	1	M-TN032	06-30-13
Minnesota	NELAP	5	047-999-345	12-31-13
Mississippi	State Program	4	N/A	06-30-13
Montana (UST)	State Program	8	NA	01-01-15
Nevada	State Program	9	TN00032	07-31-13
New Hampshire	NELAP	1	2963	10-10-13
New Jersey	NELAP	2	TN965	06-30-13
New York	NELAP	2	11342	04-01-14
North Carolina DENR	State Program	4	387	12-31-13
North Dakota	State Program	8	R-146	06-30-13
Ohio VAP	State Program	5	CL0033	01-19-14
Oregon	NELAP	10	TN200001	04-29-14
Pennsylvania	NELAP	3	68-00585	06-30-13
Rhode Island	State Program	1	LAO00268	12-30-13
South Carolina	State Program	4	84009 (001)	05-31-14 *
South Carolina	State Program	4	84009 (002)	02-23-14
Tennessee	State Program	4	2008	02-23-14
Texas	NELAP	6	T104704077-09-TX	08-31-13
USDA	Federal		S-48469	11-02-13
Utah	NELAP	8	TAN	06-30-13
Virginia	NELAP	3	460152	06-14-13
Washington	State Program	10	C789	07-19-13
West Virginia DEP	State Program	3	219	02-28-14
Wisconsin	State Program	5.	998020430	08-31-13
Wyoming (UST)	A2LA	8	453.07	12-31-13

TestAmerica Nashville

^{*} Expired certification is currently pending renewal and is considered valid.



THE LEADER IN ENVIRONMENTAL TESTING Nashville, TN

COOLER RECEIPT FORM



490-26223 Chain of Custody

Cooler Received/Opened On5/8/2013 @ 0800	
. Tracking #(last 4 digits, FedEx)	
Courier:Fedex IR Gun ID17960358	
2. Temperature of rep. sample or temp blank when opened:Degrees Celsius	
s. If Item #2 temperature is 0°C or less, was the representative sample or temp blank froz	en? YES NO. NA
. Were custody seals on outside of cooler?	ESNONA
If yes, how many and where:/ Tron+	
. Were the seals intact, signed, and dated correctly?	ESNONA
. Were custody papers inside cooler?	TES NO NA
certify that I opened the cooler and answered questions 1-6 (initial)	
. Were custody seals on containers: YES NO and Intact	YESNONA
Were these signed and dated correctly?	YESNONA
. Packing mat'i used? Mubblewrap Plastic bag Peanuts Vermiculite Foam Insert P	aper Other None
. Cooling process: Ice lce-pack Ice (direct contact) Dry	y ice Other None
Did all containers arrive in good condition (unbroken)?	YESNONA
1. Were all container labels complete (#, date, signed, pres., etc)?	YES NONA
Did all container labels and tags agree with custody papers?	YES NONA
3a. Were VOA vials received?	YES .NONA
b. Was there any observable headspace present in any VOA vial?	YESNONA
4. Was there a Trip Blank in this cooler? YES (NO) NA If multiple coolers, seq	uence #
certify that I unloaded the cooler and answered questions 7-14 (intial)	M
5a. On pres'd bottles, did pH test strips suggest preservation reached the correct pH le	vel? YESNO.NA
b. Did the bottle labels indicate that the correct preservatives were used	YES., NONA
6. Was residual chlorine present?	YESNO. (NA
certify that I checked for chlorine and pH as per SOP and answered questions 15-16 (inti	ial)
7. Were custody papers properly filled out (ink, signed, etc)?	YES. NONA
8. Did you sign the custody papers in the appropriate place?	YES. NONA
9. Were correct containers used for the analysis requested?	YES, NONA
Was sufficient amount of sample sent in each container?	FES., NONA
certify that I entered this project into LIMS and answered questions 17-20 (intial)	00
certify that I attached a label with the unique LIMS number to each container (intial)	w

BIS = Broken in shipment Cooler Receipt Form.doc

LF-1 End of Form Revised 11/28/12

26223

PS/072

かんのう

Login Sample Receipt Checklist

Client: Environmental Enterprise Group

Job Number: 490-26223-1

Login Number: 26223

List Source: TestAmerica Nashville

List Number: 1

Creator: Gambill, Shane

Oreator. Garibin, Griane		
Question	Answer	Comment
Radioactivity wasn't checked or is = background as measured by a survey meter.</td <td>True</td> <td></td>	True	
The cooler's custody seal, if present, is intact.	True	
Sample custody seals, if present, are intact.	True	
The cooler or samples do not appear to have been compromised or tampered with.	True	
Samples were received on ice.	True	
Cooler Temperature is acceptable.	True	
Cooler Temperature is recorded.	True	1.0
COC is present.	True	
COC is filled out in ink and legible.	True	
COC is filled out with all pertinent information.	True	
Is the Field Sampler's name present on COC?	True	
There are no discrepancies between the containers received and the COC.	True	
Samples are received within Holding Time.	True	
Sample containers have legible labels.	True	
Containers are not broken or leaking.	True	
Sample collection date/times are provided.	True	
Appropriate sample containers are used.	True	
Sample bottles are completely filled.	True	
Sample Preservation Verified.	N/A	
There is sufficient vol. for all requested analyses, incl. any requested MS/MSDs	True	
Containers requiring zero headspace have no headspace or bubble is <6mm (1/4").	True	
Multiphasic samples are not present.	True	
Samples do not require splitting or compositing.	True	
Residual Chlorine Checked.	N/A	

Page 28 of 28

ATTACHMENT A



WW. NON-HAZARDOUS MANIFEST

WASTE MANAGEMENT				1 1 1 1 1 1 1 1 1 1 1 1 1 1 1 1 1 1 1 1					2
NON-HAZARDOUS MANIFEST	1. Generator's US E	EPA ID No.	Manifest Doo	No.	2. Page 1		716	34	9
3. Generator's Mailing Address: MCAS BEAUFORT LAUREL BAY HOUSING BEAUFORT, SC 29904	G	Generator's Site Address (If different than mailing):		A. Manifest		Number			
	879-0411								
5. Transporter 1 Company Name		6. US I	PA ID Number						
28 Box 1935 3990		2.5 (2.6 (2.8)		C. State Transporter's ID D. Transporter's Phone 743 733 733 753					
7. Transporter 2 Company Name	77	8. US E	PA ID Number		D. Transp	orter's Phone	043)	1 00	150
The state of the s		8. US EPA ID Number		E. State Transporter's ID					
					F. Transp	orter's Phone			
9. Designated Facility Name and Sit	e Address	10. US	EPA ID Number		L CONTRACTOR				
HICKORY HILL LANDFILL 2621 LOW COUNTRY DRIVE					G. State Facility ID H. State Facility Phone 843-987-4643				
RIDGELAND, SC 29936					H. State F	acility Phone	843-98	57-4043	
11. Description of Waste Materials			12.0	ontainers	13. Total	14. Unit	1 44		
	WITH CAND		No.	Туре	Quantity	Wt./Vol.	i, Mis	c. Comment	5
a. HEATING OIL TANK FILLED			1	204	10.80	TON	7/9	34	9
b. WM Pro	ofile # 102655SC			~					-
wm Profile #				4			-		
C.									
WM Profile #	- F		100						
d.									
WM Profile #									
J. Additional Descriptions for Mate	erials Listed Above		K. Dispo	sal Location	1				
			Cell	- 1	_		Level	_	
			Grid				1	_	1
15. Special Handling Instructions an UST'S FROM	1 2)3	000 864 ASP 860 ASP	2 10		Blueb		6) 1464	YIAR	din
Purchase Order #		EMERGENO	Y CONTACT / PH	IONE NO.:					
16. GENERATOR'S CERTIFICATE: I hereby certify that the above-description	ribed materials are not	hazardous wastes as	defined by 40 0	FR Part 261	or any applie	cable state lav	w, have been	fully and	
accurately described, classified and		oper condition for tra	nsportation acc						
Printed Name	11 1	Signature "On	behalf of"	oll	o les	Krake	Month	Day /	Year
/ INTOT HU	11/1/4/6	-Mari		N. C. S. W. P. S. P. S. C. S.	1		1 0	11	0
17. Transporter 1 Acknowledgemen	t of Receipt of Materia	als		1	/	51			
17. Transporter 1 Acknowledgemen	at of Receipt of Materia	Signature	91	A	/	-0	Month	Day	Year
Printed Name OR A H	-ShAW	Signature	24/	H	/	-0	Month	Day /4	Year 13
Printed Name RAH 18. Transporter 2 Acknowledgement	-ShAW	Signature	84/			-0	8	14	13
Printed Name ORAH	-ShAW	Signature	24/	H			Month	Day	Year /3
Printed Name RAH 18. Transporter 2 Acknowledgement	t of Receipt of Materia	Signature	74/				8	14	13
Printed Name 18. Transporter 2 Acknowledgement Printed Name	at of Receipt of Materia	Signature Signature sat to the best of my k	nowledge, the a	bove-descri	ibed waste w	vas managed i	Month	Day	13
Printed Name 18. Transporter 2 Acknowledgement Printed Name 19. Certificate of Final Treatment/D I certify, on behalf of the above liste	isposal d treatment facility, the	Signature Signature sat to the best of my kates listed above. non-hazardous mater				vas managed i	Month	Day Day e with all	13
Printed Name 18. Transporter 2 Acknowledgement Printed Name 19. Certificate of Final Treatment/D I certify, on behalf of the above liste applicable laws, regulations, permits	isposal d treatment facility, the	Signature Signature sat to the best of my kates listed above.				vas managed i	Month	Day	13

Pink- FACILITY USE ONLY

Gold-TRANSPORTER #1 COPY

Appendix C Regulatory Correspondence





Catherine E. Heigel, Director

Promoting and protecting the health of the public and the environment

July 1, 2015

Commanding Officer
Attention: NREAO Mr. William A. Drawdy
United State Marine Corps Air Station
Post Office Box 55001
Beaufort, SC 29904-5001

RE: No Further Action

Laurel Bay Underground Storage Tank Assessment Reports for:

See attached sheet

Dear Mr. Drawdy,

The South Carolina Department of Health and Environmental Control (the Department) received the referenced Underground Storage Tanks (USTs) Assessment Reports for the addresses listed above. The regulatory authority for the investigation and cleanup of releases from these tank systems is the South Carolina Pollution Control Act (S.C. Code Ann. §48-1-10 et seq., as amended).

The Department has reviewed the referenced assessment reports and agrees there is no indication of soil or groundwater contamination on these properties, and therefore no further investigation is required at this time.

Please note that the Department's decision is based on information provided by the Marine Corps Air Station (MCAS) to date. Any information found to be contradictory to this decision may require additional action. Furthermore, the Department retains the right to request further investigation if deemed necessary.

If you have any questions, please contact me at kriegkm@dhec.sc.gov or 803-898-0255.

Sincerely,

Kent Krieg

Department of Defense Corrective Action Section

Bureau of Land and Waste Management

South Carolina Department of Health and Environmental Control

Cc: Russell Berry (via email)

Craig Ehde (via email) Bryan Beck (via email)



Catherine E. Heigel, Director

Promoting and protecting the health of the public and the environment

Attachment to: Krieg to Drawdy

Subject: NFA
Dated 7/1/2015

Laurel Bay Underground Storage Tank Assessment Reports for: (153 addresses/161 tanks)

111 Birch 363 Aspen 123 Banyan 364 Aspen 131 Banyan 366 Aspen 134 Banyan 369 Aspen 145 Laurel Bay 373 Aspen 150 Laurel Bay 401 Elderberry 154 Laurel Bay 402 Elderberry 155 Laurel Bay 404 Elderberry 200 Balsam 410 Elderberry 201 Balsam 420 Elderberry 202 Balsam 424 Elderberry 203 Balsam 452 Elderberry 204 Balsam 452 Elderberry 210 Balsam 452 Elderberry 211 Balsam 460 Elderberry 220 Cypress 465 Dogwood 222 Cypress 487 Laurel Bay 223 Cypress 487 Laurel Bay 252 Beech Tank 2 513 Laurel Bay 271 Beech Tank 1 519 Laurel Bay 271 Beech Tank 2 524 Laurel Bay 284 Birch Tank 1 535 Laurel Bay 284 Birch Tank 2 553 Dahlia 308 Ash 590 Aster 311 Ash 591 Aster 312 Ash 610 Dahlia 313 Ash 628 Dahlia 337	111 Direct	262 Asman
131 Banyan 366 Aspen 134 Banyan 369 Aspen 145 Laurel Bay 373 Aspen 150 Laurel Bay 381 Aspen 153 Laurel Bay 401 Elderberry 154 Laurel Bay 402 Elderberry 200 Balsam 410 Elderberry 200 Balsam 420 Elderberry 203 Balsam 424 Elderberry 208 Balsam 435 Elderberry Tank 3 210 Balsam 452 Elderberry 211 Balsam 460 Elderberry 220 Cypress 465 Dogwood 222 Cypress 477 Laurel Bay 223 Cypress 487 Laurel Bay 252 Beech Tank 2 513 Laurel Bay 271 Beech Tank 1 519 Laurel Bay 271 Beech Tank 2 524 Laurel Bay 284 Birch Tank 1 535 Laurel Bay 284 Birch Tank 2 553 Dahlia 308 Ash 590 Aster 311 Ash 591 Aster 312 Ash 610 Dahlia 313 Ash 628 Dahlia 337 Ash 636 Dahlia 351 Ash Tank 1 637 Dahlia Tank 1 351 Ash Tank 1 641 Dahlia		
134 Banyan 369 Aspen 145 Laurel Bay 373 Aspen 150 Laurel Bay 381 Aspen 153 Laurel Bay 401 Elderberry 154 Laurel Bay 402 Elderberry 155 Laurel Bay 404 Elderberry 200 Balsam 410 Elderberry 202 Balsam 420 Elderberry 203 Balsam 424 Elderberry 208 Balsam 435 Elderberry Tank 3 210 Balsam 452 Elderberry 211 Balsam 460 Elderberry 220 Cypress 465 Dogwood 222 Cypress 477 Laurel Bay 223 Cypress 487 Laurel Bay 225 Beech Tank 2 513 Laurel Bay 252 Beech Tank 1 519 Laurel Bay 271 Beech Tank 2 524 Laurel Bay 284 Birch Tank 1 535 Laurel Bay 284 Birch Tank 2 553 Dahlia 308 Ash 590 Aster 311 Ash 591 Aster 312 Ash 610 Dahlia 317 Ash 612 Dahlia 318 Ash 628 Dahlia 317 Ash 636 Dahlia 351 Ash Tank 1 637 Dahlia Tank 1		1
145 Laurel Bay 373 Aspen 150 Laurel Bay 381 Aspen 153 Laurel Bay 401 Elderberry 154 Laurel Bay 402 Elderberry 155 Laurel Bay 404 Elderberry 200 Balsam 410 Elderberry 202 Balsam 420 Elderberry 203 Balsam 424 Elderberry 208 Balsam 452 Elderberry 210 Balsam 460 Elderberry 211 Balsam 460 Elderberry 220 Cypress 465 Dogwood 222 Cypress 477 Laurel Bay 223 Cypress 487 Laurel Bay 252 Beech Tank 2 513 Laurel Bay 251 Beech Tank 1 519 Laurel Bay 271 Beech Tank 2 524 Laurel Bay 284 Birch Tank 2 553 Dahlia 308 Ash 590 Aster 311 Ash 591 Aster 312 Ash 610 Dahlia 317 Ash 612 Dahlia 318 Ash 628 Dahlia 337 Ash 636 Dahlia 351 Ash Tank 1 637 Dahlia Tank 1 351 Ash Tank 2 637 Dahlia Tank 2 355 Ash Tank 1 641 Dahlia <td></td> <td>1</td>		1
150 Laurel Bay 381 Aspen 153 Laurel Bay 401 Elderberry 154 Laurel Bay 402 Elderberry 155 Laurel Bay 404 Elderberry 200 Balsam 410 Elderberry 202 Balsam 420 Elderberry 203 Balsam 422 Elderberry 208 Balsam 435 Elderberry Tank 3 210 Balsam 452 Elderberry 211 Balsam 460 Elderberry 220 Cypress 465 Dogwood 222 Cypress 477 Laurel Bay 223 Cypress 487Laurel Bay 252 Beech Tank 2 513 Laurel Bay 271 Beech Tank 1 519 Laurel Bay 271 Beech Tank 2 524 Laurel Bay 284 Birch Tank 1 535 Laurel Bay 284 Birch Tank 2 553 Dahlia 308 Ash 590 Aster 311 Ash 591 Aster 312 Ash 610 Dahlia 317 Ash 612 Dahlia 318 Ash 628 Dahlia 337 Ash 636 Dahlia 351 Ash Tank 1 637 Dahlia Tank 1 355 Ash Tank 1 641 Dahlia	<u> </u>	
153 Laurel Bay 401 Elderberry 154 Laurel Bay 402 Elderberry 155 Laurel Bay 404 Elderberry 200 Balsam 410 Elderberry 202 Balsam 420 Elderberry 203 Balsam 424 Elderberry 208 Balsam 435 Elderberry Tank 3 210 Balsam 452 Elderberry 211 Balsam 460 Elderberry 220 Cypress 465 Dogwood 222 Cypress 477 Laurel Bay 223 Cypress 487 Laurel Bay 252 Beech Tank 2 513 Laurel Bay 271 Beech Tank 1 519 Laurel Bay 284 Birch Tank 2 524 Laurel Bay 284 Birch Tank 2 553 Dahlia 308 Ash 590 Aster 311 Ash 591 Aster 312 Ash 610 Dahlia 317 Ash 612 Dahlia 318 Ash 628 Dahlia 337 Ash 636 Dahlia 351 Ash Tank 1 637 Dahlia Tank 1 355 Ash Tank 1 641 Dahlia	•	
154 Laurel Bay 402 Elderberry 155 Laurel Bay 404 Elderberry 200 Balsam 410 Elderberry 203 Balsam 420 Elderberry 208 Balsam 424 Elderberry 208 Balsam 435 Elderberry Tank 3 210 Balsam 452 Elderberry 211 Balsam 460 Elderberry 220 Cypress 465 Dogwood 222 Cypress 477 Laurel Bay 223 Cypress 487Laurel Bay 252 Beech Tank 2 513 Laurel Bay 271 Beech Tank 1 519 Laurel Bay 271 Beech Tank 2 524 Laurel Bay 284 Birch Tank 1 535 Laurel Bay 284 Birch Tank 2 553 Dahlia 308 Ash 590 Aster 311 Ash 591 Aster 312 Ash 610 Dahlia 317 Ash 612 Dahlia 318 Ash 628 Dahlia 337 Ash 636 Dahlia 351 Ash Tank 1 637 Dahlia Tank 1 355 Ash Tank 1 641 Dahlia		1
155 Laurel Bay		
200 Balsam 410 Elderberry 202 Balsam 420 Elderberry 208 Balsam 424 Elderberry 208 Balsam 435 Elderberry Tank 3 210 Balsam 452 Elderberry 211 Balsam 460 Elderberry 220 Cypress 465 Dogwood 222 Cypress 477 Laurel Bay 223 Cypress 487 Laurel Bay 252 Beech Tank 2 513 Laurel Bay 271 Beech Tank 1 519 Laurel Bay 271 Beech Tank 2 524 Laurel Bay 284 Birch Tank 1 535 Laurel Bay 284 Birch Tank 2 553 Dahlia 308 Ash 590 Aster 311 Ash 591 Aster 312 Ash 610 Dahlia 317 Ash 612 Dahlia 318 Ash 628 Dahlia 337 Ash 636 Dahlia 351 Ash Tank 1 637 Dahlia Tank 1 355 Ash Tank 1 641 Dahlia		ž
202 Balsam 420 Elderberry 203 Balsam 424 Elderberry 208 Balsam 435 Elderberry Tank 3 210 Balsam 452 Elderberry 211 Balsam 460 Elderberry 220 Cypress 465 Dogwood 222 Cypress 477 Laurel Bay 223 Cypress 487Laurel Bay 252 Beech Tank 2 513 Laurel Bay 271 Beech Tank 1 519 Laurel Bay 271 Beech Tank 2 524 Laurel Bay 284 Birch Tank 1 535 Laurel Bay 284 Birch Tank 2 553 Dahlia 308 Ash 590 Aster 311 Ash 591 Aster 312 Ash 610 Dahlia 317 Ash 612 Dahlia 318 Ash 628 Dahlia 337 Ash 636 Dahlia 351 Ash Tank 1 637 Dahlia Tank 1 355 Ash Tank 1 641 Dahlia	v	ž
203 Balsam 424 Elderberry 208 Balsam 435 Elderberry Tank 3 210 Balsam 452 Elderberry 211 Balsam 460 Elderberry 220 Cypress 465 Dogwood 222 Cypress 477 Laurel Bay 223 Cypress 487 Laurel Bay 252 Beech Tank 2 513 Laurel Bay 271 Beech Tank 1 519 Laurel Bay 284 Birch Tank 1 535 Laurel Bay 284 Birch Tank 2 553 Dahlia 308 Ash 590 Aster 311 Ash 591 Aster 312 Ash 610 Dahlia 317 Ash 612 Dahlia 318 Ash 628 Dahlia 337 Ash 636 Dahlia 351 Ash Tank 1 637 Dahlia Tank 1 355 Ash Tank 1 641 Dahlia		J
208 Balsam 435 Elderberry Tank 3 210 Balsam 452 Elderberry 211 Balsam 460 Elderberry 220 Cypress 465 Dogwood 222 Cypress 477 Laurel Bay 223 Cypress 487 Laurel Bay 252 Beech Tank 2 513 Laurel Bay 271 Beech Tank 1 519 Laurel Bay 271 Beech Tank 2 524 Laurel Bay 284 Birch Tank 1 535 Laurel Bay 284 Birch Tank 2 553 Dahlia 308 Ash 590 Aster 311 Ash 591 Aster 312 Ash 610 Dahlia 317 Ash 612 Dahlia 318 Ash 628 Dahlia 337 Ash 636 Dahlia 351 Ash Tank 1 637 Dahlia Tank 1 355 Ash Tank 1 641 Dahlia	202 Balsam	420 Elderberry
210 Balsam 452 Elderberry 211 Balsam 460 Elderberry 220 Cypress 465 Dogwood 222 Cypress 477 Laurel Bay 223 Cypress 487Laurel Bay 252 Beech Tank 2 513 Laurel Bay 271 Beech Tank 1 519 Laurel Bay 284 Birch Tank 2 524 Laurel Bay 284 Birch Tank 2 553 Dahlia 308 Ash 590 Aster 311 Ash 591 Aster 312 Ash 610 Dahlia 317 Ash 612 Dahlia 318 Ash 628 Dahlia 337 Ash 636 Dahlia 351 Ash Tank 1 637 Dahlia Tank 1 351 Ash Tank 2 637 Dahlia Tank 2 355 Ash Tank 1 641 Dahlia	203 Balsam	424 Elderberry
211 Balsam 460 Elderberry 220 Cypress 465 Dogwood 222 Cypress 477 Laurel Bay 223 Cypress 487Laurel Bay 252 Beech Tank 2 513 Laurel Bay 271 Beech Tank 1 519 Laurel Bay 284 Birch Tank 2 524 Laurel Bay 284 Birch Tank 1 535 Laurel Bay 284 Birch Tank 2 553 Dahlia 308 Ash 590 Aster 311 Ash 591 Aster 312 Ash 610 Dahlia 317 Ash 612 Dahlia 318 Ash 628 Dahlia 337 Ash 636 Dahlia 351 Ash Tank 1 637 Dahlia Tank 1 355 Ash Tank 1 641 Dahlia	208 Balsam	435 Elderberry Tank 3
220 Cypress 465 Dogwood 222 Cypress 477 Laurel Bay 223 Cypress 487Laurel Bay 252 Beech Tank 2 513 Laurel Bay 271 Beech Tank 1 519 Laurel Bay 271 Beech Tank 2 524 Laurel Bay 284 Birch Tank 1 535 Laurel Bay 284 Birch Tank 2 553 Dahlia 308 Ash 590 Aster 311 Ash 591 Aster 312 Ash 610 Dahlia 317 Ash 612 Dahlia 318 Ash 628 Dahlia 337 Ash 636 Dahlia 351 Ash Tank 1 637 Dahlia Tank 1 355 Ash Tank 1 641 Dahlia	210 Balsam	452 Elderberry
222 Cypress 477 Laurel Bay 223 Cypress 487Laurel Bay 252 Beech Tank 2 513 Laurel Bay 271 Beech Tank 1 519 Laurel Bay 271 Beech Tank 2 524 Laurel Bay 284 Birch Tank 1 535 Laurel Bay 284 Birch Tank 2 553 Dahlia 308 Ash 590 Aster 311 Ash 591 Aster 312 Ash 610 Dahlia 317 Ash 612 Dahlia 337 Ash 628 Dahlia 337 Ash 636 Dahlia 351 Ash Tank 1 637 Dahlia Tank 1 355 Ash Tank 1 641 Dahlia	211 Balsam	460 Elderberry
223 Cypress 487Laurel Bay 252 Beech Tank 2 513 Laurel Bay 271 Beech Tank 1 519 Laurel Bay 271 Beech Tank 2 524 Laurel Bay 284 Birch Tank 1 535 Laurel Bay 284 Birch Tank 2 553 Dahlia 308 Ash 590 Aster 311 Ash 591 Aster 312 Ash 610 Dahlia 317 Ash 612 Dahlia 318 Ash 628 Dahlia 337 Ash 636 Dahlia 351 Ash Tank 1 637 Dahlia Tank 1 355 Ash Tank 1 641 Dahlia	220 Cypress	465 Dogwood
252 Beech Tank 2 513 Laurel Bay 271 Beech Tank 1 519 Laurel Bay 271 Beech Tank 2 524 Laurel Bay 284 Birch Tank 1 535 Laurel Bay 284 Birch Tank 2 553 Dahlia 308 Ash 590 Aster 311 Ash 591 Aster 312 Ash 610 Dahlia 317 Ash 612 Dahlia 318 Ash 628 Dahlia 337 Ash 636 Dahlia 351 Ash Tank 1 637 Dahlia Tank 1 355 Ash Tank 1 641 Dahlia	222 Cypress	477 Laurel Bay
271 Beech Tank 1 519 Laurel Bay 271 Beech Tank 2 524 Laurel Bay 284 Birch Tank 1 535 Laurel Bay 284 Birch Tank 2 553 Dahlia 308 Ash 590 Aster 311 Ash 591 Aster 312 Ash 610 Dahlia 317 Ash 612 Dahlia 318 Ash 628 Dahlia 337 Ash 636 Dahlia 351 Ash Tank 1 637 Dahlia Tank 1 355 Ash Tank 1 641 Dahlia	223 Cypress	487Laurel Bay
271 Beech Tank 2 524 Laurel Bay 284 Birch Tank 1 535 Laurel Bay 284 Birch Tank 2 553 Dahlia 308 Ash 590 Aster 311 Ash 591 Aster 312 Ash 610 Dahlia 317 Ash 612 Dahlia 318 Ash 628 Dahlia 337 Ash 636 Dahlia 351 Ash Tank 1 637 Dahlia Tank 1 355 Ash Tank 1 641 Dahlia	252 Beech Tank 2	513 Laurel Bay
284 Birch Tank 1 535 Laurel Bay 284 Birch Tank 2 553 Dahlia 308 Ash 590 Aster 311 Ash 591 Aster 312 Ash 610 Dahlia 317 Ash 612 Dahlia 318 Ash 628 Dahlia 337 Ash 636 Dahlia 351 Ash Tank 1 637 Dahlia Tank 1 355 Ash Tank 1 641 Dahlia	271 Beech Tank 1	519 Laurel Bay
284 Birch Tank 2 553 Dahlia 308 Ash 590 Aster 311 Ash 591 Aster 312 Ash 610 Dahlia 317 Ash 612 Dahlia 318 Ash 628 Dahlia 337 Ash 636 Dahlia 351 Ash Tank 1 637 Dahlia Tank 1 355 Ash Tank 1 641 Dahlia	271 Beech Tank 2	524 Laurel Bay
308 Ash 590 Aster 311 Ash 591 Aster 312 Ash 610 Dahlia 317 Ash 612 Dahlia 318 Ash 628 Dahlia 337 Ash 636 Dahlia 351 Ash Tank 1 637 Dahlia Tank 1 355 Ash Tank 1 641 Dahlia	284 Birch Tank 1	535 Laurel Bay
311 Ash 591 Aster 312 Ash 610 Dahlia 317 Ash 612 Dahlia 318 Ash 628 Dahlia 337 Ash 636 Dahlia 351 Ash Tank 1 637 Dahlia Tank 1 351 Ash Tank 2 637 Dahlia Tank 2 355 Ash Tank 1 641 Dahlia	284 Birch Tank 2	553 Dahlia
312 Ash 610 Dahlia 317 Ash 612 Dahlia 318 Ash 628 Dahlia 337 Ash 636 Dahlia 351 Ash Tank 1 637 Dahlia Tank 1 351 Ash Tank 2 637 Dahlia Tank 2 355 Ash Tank 1 641 Dahlia	308 Ash	590 Aster
317 Ash 612 Dahlia 318 Ash 628 Dahlia 337 Ash 636 Dahlia 351 Ash Tank 1 637 Dahlia Tank 1 351 Ash Tank 2 637 Dahlia Tank 2 355 Ash Tank 1 641 Dahlia	311 Ash	591 Aster
318 Ash 628 Dahlia 337 Ash 636 Dahlia 351 Ash Tank 1 637 Dahlia Tank 1 351 Ash Tank 2 637 Dahlia Tank 2 355 Ash Tank 1 641 Dahlia	312 Ash	610 Dahlia
337 Ash 636 Dahlia 351 Ash Tank 1 637 Dahlia Tank 1 351 Ash Tank 2 637 Dahlia Tank 2 355 Ash Tank 1 641 Dahlia	317 Ash	612 Dahlia
351 Ash Tank 1 637 Dahlia Tank 1 351 Ash Tank 2 637 Dahlia Tank 2 355 Ash Tank 1 641 Dahlia	318 Ash	628 Dahlia
351 Ash Tank 2 637 Dahlia Tank 2 355 Ash Tank 1 641 Dahlia	337 Ash	636 Dahlia
355 Ash Tank 1 641 Dahlia	351 Ash Tank 1	637 Dahlia Tank 1
355 Ash Tank 1 641 Dahlia	351 Ash Tank 2	637 Dahlia Tank 2
355 Ash Tank 2 642 Dahlia Tank 1	355 Ash Tank 2	642 Dahlia Tank 1
360 Aspen 642 Dahlia Tank 2	360 Aspen	

Laurel Bay Underground Storage Tank Assessment Reports for: (153 addresses/161 tanks) cont.

655 Camellia	920 Albacore
662 Camellia	922 Barracuda Tank 1
683 Camellia	922 Barracuda Tank 2
684 Camellia	924 Albacore
689 Abelia	925 Albacore
694 Abelia	926 Albacore
695 Abelia	930 Albacore
741 Blue Bell	931 Albacore
742 Blue Bell	933 Albacore
755 Althea	936 Albacore
757 Althea	938 Albacore
776 Laurel Bay	939 Albacore
777 Azalea	940 Albacore
779 Laurel Bay	1010 Foxglove
781 Laurel Bay	1066 Gardenia
802 Azalea	1068 Gardenia
816 Azalea	1071 Heather Tank 2
822 Azalea	1100 Iris Tank 2
823 Azalea	1128 Iris
825 Azalea	1178 Bobwhite
828 Azalea	1204 Cardinal
837 Azalea	1208 Cardinal
851 Dolphin	1209 Cardinal
856 Dolphin	1210 Cardinal
857 Dolphin	1215 Cardinal
861 Dolphin	1216 Cardinal
864 Dolphin	1217 Cardinal Tank 1
868 Dolphin	1217 Cardinal Tank 2
872 Dolphin	1233 Dove
879 Cobia	1244 Dove
886 Cobia	1250 Dove
888 Cobia	1252 Dove
889 Cobia	1254 Dove
901 Barracuda	1256 Dove
902 Barracuda	1258 Dove
903 Barracuda	1263 Dove
904 Barracuda	1269 Dove
909 Barracuda	1276 Dove
910 Barracuda	1283 Dove
914 Barracuda	1285 Dove
915 Barracuda	1288 Eagle

Laurel Bay Underground Storage Tank Assessment Reports for: (153 addresses/161 tanks) cont.

1296 Eagle	1330 Albatross
1307 Eagle	1331 Albatross
1321 Albatross	1333 Albatross
1322 Albatross	1334 Albatross
1327 Albatross	1335 Albatross
1328 Albatross	